

October 20, 2022

TO: Legal Counsel

News Media Salinas Californian El Sol Monterey County Herald Monterey County Weekly KION-TV KSBW-TV/ABC Central Coast KSMS/Entravision-TV

The next regular meeting of the **TRANSFORMATION**, **STRATEGIC PLANNING AND GOVERNANCE COMMITTEE** – **COMMITTEE OF THE WHOLE** of the Salinas Valley Memorial Healthcare System will be held **WEDNESDAY**, **OCTOBER 26**, 2022, **AT 12:00 P.M.**, in the **DOWNING RESOURCE CENTER**, **ROOMS A & B**, at **SALINAS VALLEY MEMORIAL HOSPITAL**, **450 E. ROMIE LANE**, **SALINAS**, **CALIFORNIA**, or via **TELECONFERENCE** (*Visit symh.com/virtualboardmeeting for Access Information*).

Pursuant to SVMHS Board Resolution No. 2022-13, Assembly Bill 361, and guidance from the Monterey County Health Department in response to concerns regarding COVID-19, Board Members of Salinas Valley Memorial Healthcare System, a local health care district, are permitted to participate in this duly noticed public meeting via teleconference and certain requirements of The Brown Act are suspended.

Pete Delgado President/Chief Executive Officer

Committee Members: Joel Hernandez Laguna – Chair; Richard Turner – Vice Chair; Pete Delgado, President/CEO; Augustine Lopez, Chief Financial Officer; Allen Radner, M.D., Chief Medical Officer; Theodore Kaczmar, Jr., M.D., Chief of Staff; Clement Miller, Chief Operating Officer; Lisa Paulo, Chief Nursing Officer; Adrienne Laurent, Chief Strategic Communications Officer; Nik Greenson, M.D., Medical Staff Member; Jim Gattis, Community Member; Jib Martens, Community Member; Anne McCune, Community Member

TRANSFORMATION, STRATEGIC PLANNING & GOVERNANCE COMMITTEE OCTOBER 2022 - COMMITTEE OF THE WHOLE SALINAS VALLEY MEMORIAL HEALTHCARE SYSTEM

WEDNESDAY, OCTOBER 26, 2022, 12:00 P.M. CEO CONFERENCE ROOM (DOWNING RESOURCE CENTER, ROOM 117) SALINAS VALLEY MEMORIAL HOSPITAL, 450 E. ROMIE LANE, SALINAS, CALIFORNIA or via TELECONFERENCE (Visit symh.com/virtualboardmeeting for Access Information)

Pursuant to SVMHS Board Resolution No. 2022-13, Assembly Bill 361, and guidance from the Monterey County Health Department in response to concerns regarding COVID-19, Board Members of Salinas Valley Memorial Healthcare System, a local health care district, are permitted to participate in this duly noticed public meeting via teleconference and certain requirements of The Brown Act are suspended.

AGENDA

- 1. Approve Minutes of the Transformation, Strategic Planning and Governance Committee Meeting of July 27, 2022. (DELGADO)
 - Motion/Second
 - Action by Committee/Roll Call Vote
- 2. Construction Update (MILLER/LOPEZ)
- 3. Consider Recommendation for Board Approval of Appointment of Subject Matter Expert to the Community Advocacy Committee. (LAURENT)
 - Staff Report
 - Committee Questions to Staff
 - Public Comment
 - Committee Discussion/Deliberation
 - Motion/Second
 - Action by Committee / Roll Call Vote
- 4. Financial and Statistical Review (LOPEZ)
- 5. Public Input

This opportunity is provided for members of the public to make a brief statement, not to exceed three (3) minutes, on issues or concerns within the jurisdiction of this District Board, which are not otherwise covered under an item on this agenda.

6. Adjournment

The Transformation, Strategic Planning and Governance Committee meets quarterly. The next meeting is scheduled for **Wednesday, January 25, 2023** at **12:00 p.m.**

This Committee meeting may be attended by Board Members who do not sit on this Committee. In the event that a quorum of the entire Board is present, this Committee shall act as a Committee of the Whole. In either case, any item acted upon by the Committee or the Committee of the Whole will require consideration and action by the full Board of Directors as a prerequisite to its legal enactment.

The Committee packet is available at the Committee Meeting, at www.svmh.com, and in the Human Resources Department of the District. All items appearing on the agenda are subject to action by the Committee.

Requests for a disability related modification or accommodation, including auxiliary aids or services, in order to attend or participate in a meeting should be made to the Board Clerk during regular business hours at 831-755-0741.

SALINAS VALLEY MEMORIAL HEALTHCARE SYSTEM TRANSFORMATION, STRATEGIC PLANNING AND GOVERNANCE COMMITTEE COMMITTEE OF THE WHOLE MEETING MINUTES JULY 27, 2022

Pursuant to SVMHS Board Resolution No. 2022-10, Assembly Bill 361, and guidance from the Monterey County Health Department in response to concerns regarding COVID-19, Board Members of Salinas Valley Memorial Healthcare System, a local health care district, are permitted to participate in this duly noticed public meeting via teleconference and certain requirements of The Brown Act are suspended.

The Transformation, Strategic Planning and Governance Committee convened at 12:03 p.m. in the Downing Resource Center, CEO Conference Room 117

Committee Members Present:

In Person: Pete Delgado, Jim Gattis Nicolas Greenson, MD, Adrienne Laurent, Augustine Lopez, , Jib Martens, Anne McCune Clement Miller, Lisa Paulo, Richard Turner, Vice-Chair, Allen Radner, MD. Via Teleconference: Joel Hernandez Laguna, Chair

Committee Members Absent: Theodore Kaczmar, Jr., MD

Other Board Members Present, Constituting Committee of the Whole: Via Teleconference: Juan Cabrera and Joel Hernandez Laguna.

Committee member Anne McCune joined the meeting at 12:15 p.m.

Committee member Allen Radner, MD left the meeting at 1:06 p.m.

A quorum was present and Committee Chair Joel Hernandez Laguna called the meeting to order at 12:03 p.m.

APPROVAL OF MINUTES FROM THE TRANSFORMATION, STRATEGIC PLANNING AND GOVERNANCE COMMITTEE MEETING OF APRIL 27, 2022

Pete Delgado, President/CEO, recommended approval the minutes of the Transformation, Strategic Planning and Governance Committee Meeting of April 27, 2022.

MOTION:

Upon motion by Mr. Delgado, second by Committee member Tuner, the Transformation, Strategic Planning and Governance Committee approved the minutes of April 27, 2022, as presented.

Ayes: Committee members: Delgado, Gattis, Greenson, Laurent, Lopez, Martens, Miller, Paulo, Radner, Turner, and Chair Hernandez Laguna. Noes: None; Abstentions: None; Absent: Committee members: Kaczmar and MCune. Motion Carried.

No public comment received.

FINANCIAL AND STATISTICAL REVIEW

Augustine Lopez, CFO, provided a financial and statistical performance review for the month ending June 2022. This information was included in the Committee packet.

Key highlights of the financial summary for June 2022 were: (1) Income from operations was \$3.2M with an operating margin of 5.2%, (2) Net income was \$4.6M with a net income margin of 7.4%; (3) Inpatient gross revenues were above budget; (4) Emergency Department gross revenues were above budget; (5) Outpatient gross revenues were above budget; (6) Payor mix was unfavorable to the budget; (7) Total normalized net patient revenues were favorable to the budget; (8) Outpatient surgeries were below budget and inpatient surgeries were above budget; (9) Average daily census and total admissions were above budget; (10) Total acute average length of stay (ALOS) Medicare traditional ALOS CMI adjusted was favorable; (11) Operating revenues were above expenses; (12) Days cash on hand was 343; days of net accounts receivable is 50.

PUBLIC INPUT

No public input received.

CLOSED SESSION

Chair Hernandez Laguna announced that the item to be discussed in Closed Session is *Report Involving Trade Secret – Trade secrets, strategic planning/proposed new programs and services.* The meeting was recessed into Closed Session under the Closed Session protocol at 12:06 p.m.

RECONVENE OPEN SESSION/REPORT ON CLOSED SESSION

The Committee reconvened Open Session at 1:22 p.m. Chair Hernandez Laguna announced that in Closed Session, the Committee discussed Report Involving Trade Secret – Trade secrets, strategic planning/proposed new programs and services. No action was taken in the Closed Session.

ADJOURNMENT

There being no other business, the meeting was adjourned at 1:23 p.m. The Transformation, Strategic Planning and Governance Committee meets quarterly. The next meeting is scheduled for **Wednesday, October 26, 2022 at 12:00 p.m.**

ATTEST:

Joel Laguna Hernandez, Chair Transformation, Strategic Planning and Governance

/es



Board Paper: Transformation, Strategic Planning, and Governance Committee

| Agenda Item: | Consider recommendation to Board of Directors for appointment of Subject Matter Expert to SVMHS Community Advocacy Committee |
|--------------------|--|
| Executive Sponsor: | Adrienne Laurent |
| Date: | October 19, 2022 |

Executive Summary

Salinas Valley Memorial Healthcare System's governance structure includes a five-member board of directors, and a sub-committee structure with up to three voting members per committee who are subject matter experts. The Community Advocacy Committee currently has one subject matter expert serving as a member of this committee, Ms. Julie Edgcomb.

Administration has recently become aware of the availability and willingness of Harald Barkhoff, Ph.D., to consider a position as a subject matter expert on the Salinas Valley Memorial Healthcare System Community Advocacy Committee. Dr. Barkhoff is the Dean of the College of Health Sciences and Human Services at California State University Monterey Bay, and Acting/Interim Dean of the College of Education at CSUMB. Dr. Barkhoff's CV is attached for your reference.

Background/Situation/Rationale

The SVMHS committee structure is greatly enhanced by the expertise of subject matter experts, who can bring their experience to the issues under consideration by the SVMHS board directors. The Central Coast community is rich with skilled professionals whose varied backgrounds can provide important input to Board members as they oversee the course to the future. By increasing the depth and breadth of board committee knowledge and skills, the Salinas Valley Memorial Healthcare System Board of Directors is able to access a valuable resource in their decision-making process.

Timeline/Review Process to Date:

June 2014: SVMHS Board of Directors adopts committee structure to include subject matter experts.

May 2022: Discussions begin with Dr. Barkhoff regarding a position as subject matter expert

August 2022: Community Advocacy Committee unanimously approves recommending to the Transformation, Strategic Planning, and Governance Committee the appointment of Harald Barkhoff, Ph.D. as subject matter expert to the Community Advocacy Committee.

Meeting our Mission, Vision, Goals

Strategic Plan Alignment:

It is the mission of Salinas Valley Memorial Healthcare System to provide quality care for our patients and improve the health of our community. Accessing the experience and expertise of subject matter experts will enhance our ability to meet that mission.

Pillar/Goal Alignment:

| \Box Service | □ People | □Quality | □ Finance | \Box Growth | ⊠ Community |
|----------------|----------|----------|-----------|---------------|-------------|
|----------------|----------|----------|-----------|---------------|-------------|

Financial/Quality/Safety/Regulatory Implications None.

Recommendation


.

Recommendation to the SVMHS Board of Directors for appointment of Harald Barkhoff, Ph.D as subject matter expert to SVMHS Community Advocacy Committee

Attachments CV, Harald Barkhoff, Ph.D

CURRICULUM VITAE

June 2022



Education

| 1996- 1999 | Ph.D., Sport Science/Kinesiology with an emphasis in Sport |
|------------|--|
| | Psychology - University of Stuttgart & Tuebingen, Germany |
| 1991- 1995 | Teacher Education in Sport Science/ Physical Education & |
| | German Language, Linguistics & Literature (equivalent to M.A.) |
| | University of Stuttgart, Germany |
| 1989- 1991 | Sport Science/ Physical Education & German Language, |
| | Linguistics & Literature (equivalent to B.A.) |
| | Albert Ludwig University of Freiburg, Germany |

University Positions

| 05/22- present | Acting/Interim Dean, College of Education, California State University Monterey Bay, USA |
|----------------|---|
| 07/21- present | Dean, College of Health Sciences and Human Services, California State University Monterey Bay, USA |
| 08/13- 07/21 | Tenured Professor at Department of Kinesiology & Exercise Sciences, College of Natural & Health Sciences, University of Hawai'i at Hilo, USA |
| 08/09- 07/13 | Tenured Associate Professor at Department of Kinesiology & Exercise Sciences, Social Sciences Division, College of Arts & Sciences, University of Hawai'i at Hilo, USA |
| 08/07- 07/09 | Associate Professor at Department of Kinesiology & Exercise Sciences (former Health and Physical Education), Social Sciences Division, University of Hawai'i at Hilo, USA |

| 08/04- 07/07 | Assistant Professor at Department of Health and Physical |
|--------------|---|
| | Education, Social Sciences Division, University of Hawai'i at Hilo, USA |
| 10/01- 07/04 | "Wissenschaftlicher Mitarbeiter" (equivalent to an assistant |
| | professor) at Department of Sport Science, University of |
| | Stuttgart, Germany |
| 03/04- 04/04 | Visiting Colleague at Department of Psychology at University of |
| | Hawai'i at Manoa |
| 12/03- 01/04 | Visiting Colleague at Department of Psychology at University of |
| | Hawai'i at Manoa |
| 08/03- 09/03 | Visiting Colleague at Department of Psychology at University of |
| | Hawai'i at Manoa |
| 03/03- 04/03 | Visiting Colleague at Department of Psychology at University of |
| | Hawai'i at Manoa |
| 12/02- 01/03 | Visiting Colleague at Department of Psychology at University of |
| | Hawai'i at Manoa |
| 07/02- 08/02 | Visiting Colleague at Department of Psychology at University of |
| | Hawai'i at Manoa |
| 12/01- 04/02 | Visiting Colleague at Department of Psychology at University of |
| | Hawai'i at Manoa |
| 08/03- 12/04 | Scientific Consultant for the German Roller, Inline and Precision |
| | Skating Federation (DRIV) in Physical Education Pedagogy |
| 2001- 2007 | Scientific Consultant for the European Roller Skating Association |
| | (CEPA) and the International Roller Skating Trainer Association |
| | (IRSTA) in Sport Psychology |
| | Sport Psychologist and Instructor of the European Roller Skating |
| | Association (CEPA) and the International Roller Skating Trainer |
| | Association (IRSTA) |
| 10/01- 07/04 | "Wissenschaftlicher Mitarbeiter" (equivalent to Assistant |
| | Professor) at University of Stuttgart, Germany |
| 10/99- 09/01 | "Wissenschaftlicher Mitarbeiter" (Researcher) at Department of |
| | Sport Science at University of Tuebingen |
| | Supervisor and Instructor of the National coaches of the Figure |
| | and Roller Skating and Inline Speed Skating team |

Administrative and Service Positions

| 2022 – present | Member, Regional K-16 Collaboratives Steering Committee, |
|----------------|--|
| | Central Coast CERF Region |
| 2022 – present | Member, Nursing Advisory Board, CSUMB |
| 2022 – present | Ex-Officio Member, CHE (Community Health Engagement) |
| | Advisory Board, CSUMB |
| 2022 – present | Member, Otter Promise Committee: Focusing on Equity, CSUMB |
| 2022 – present | Member, Otter Promise Committee, CSUMB |
| 2021 – present | Member, SUHSD (Salinas Union High School District) Racial and |
| | Social Equity Planning Committee, CSUMB |
| 2021 – present | Member, President's Sustainability Committee Working Group |
| | Sustainability, Social Justice, Equity and Inclusion, CSUMB |
| 2021 – present | Member, President's Sustainability Committee, CSUMB |
| 2021 – present | Member, President's Committee on Equity and Inclusion Sub- |
| | Committee Evaluation & Accountibility, CSUMB |
| 2021 – present | Member, President's Committee on Equity and Inclusion, |
| | CSUMB |
| 2021 – present | Member, Extended President's Cabinet, CSUMB |
| 2021 – present | Member, Executive Academic Leadership Team, CSUMB |
| 2021 – present | Chair, Dean's Executive Community Council, CHSHS, CSUMB |
| 2021 – present | Chair, Dean's Council, CHSHS, CSUMB |
| | |
| 2021 | Member, Chancellor's Committee for Excellence in Diversity, |
| | Equity, and Inclusion, UHH |
| 2020 – 2021 | Chair, Department of Kinesiology & Exercise Sciences & |
| 2020 2021 | Indigenous Public Health Certificate, UHH |
| 2020 – 2021 | Member, UH Hilo Women's Center and LGBTQ+ Center Advisory |
| | Committee, UHH |
| 2020 – 2021 | Facilitator, Uluākea, UHH |
| 2020 – present | Chair, American Kinesiology Association (AKA) Diversity, Equity, |
| p.00011 | and Inclusion (DEI) Committee |
| | |

| 2020 – present | Member, American Kinesiology Association (AKA) Steering |
|----------------|--|
| | Committee |
| 2020 – present | Member, American Kinesiology Association (AKA) Ad Hoc |
| | Website Committee |
| 2020 – 2021 | Member, Permitted Interaction Group – Hawai'i Charter School |
| | Commission, Board of Education, Honolulu |
| 2020 – 2021 | Advisor: Hui Heʻenalu – Surf Club at UHH – Registered |
| | Independent Student Organization (RISO) |
| 2019 – 2021 | Chair, Hawai'i Charter School Commission – Administration and |
| | Operations Committee, Board of Education, Honolulu |
| 2019 | Member, CPC (Cluster Personal Committee for Tenure & |
| | Promotion), CNHS, UHH |
| 2019 | Member, Truth, Racial Healing, and Transformation (TRHT) |
| | Center Committee, UHH |
| 2019 | Member, Title IX Confidential Advocate and Prevention Educator |
| | Search Committee, UHH |
| 2019 | Vice Chair, Hawai'i Charter School Commission – Administration |
| | and Operations Committee, Board of Education, Honolulu |
| 2019 – present | Member, American Kinesiology Association (AKA) Board of |
| | Directors |
| 2019 – present | Member, American Kinesiology Association (AKA) Diversity |
| | Committee |
| 2019 | Member, Hawai'i Charter School Teacher of the Year Selection |
| | Committee, Board of Education, Honolulu |
| 2018 – 2019 | Chair, Associate Director – Kīpuka Native Hawaiian Student |
| | Center Search Committee, Student Affairs, UHH |
| 2018 – 2019 | Member, TPRC (Tenure & Promotion Review Committee), UHH |
| 2018 – 2019 | Chair, Two Assistant Professors – Kinesiology & Exercise |
| | Sciences, Search Committee at UHH |
| 2018 | Member, EEO/AA Compliance Officer Search Committee |
| 2018 – 2021 | Member, Hawai'i Charter School Commission, Board of |
| | Education, Honolulu |
| 2018 – 2019 | Member, Hawai'i Charter School Commission – Applications |
| | Committee, Board of Education, Honolulu |

| 2018 – 2021 | Member, Hawai'i Charter School Commission – Performance & |
|-------------|--|
| | Accountability Committee, Board of Education, Honolulu |
| 2018 – 2021 | Member, Hawai'i Charter School Commission – Federal Impact |
| | Aid Committee, Board of Education, Honolulu |
| 2018 – 2019 | Member, Dean's Council College of Natural & Health Sciences, |
| | UH Hilo |
| 2018 | Member, Transition Team for the College of Natural & Health |
| | Sciences, UH Hilo |
| 2017 – 2018 | Faculty Representative for Primary Academic Unit 036, |
| | University of Hawaii Professional Assembly (UHPA) |
| 2017 - 2018 | Member, PELP – President's Emerging Leaders Program, UH |
| | System |
| 2017 - 2018 | President, Local School Board of Kua O Ka Lā Public Charter |
| | School |
| 2017 | Member, Director – Librarian Search Committee at UHH |
| 2016 - 2019 | Chair, Department of Kinesiology & Exercise Sciences at UHH |
| 2016 - 2017 | Chair, Assistant Professor – Kinesiology & Exercise Sciences, |
| | Search Committee at UHH |
| 2016 | Member, Division Personal Committee, SSC at UHH |
| 2016 - 2018 | Member, Blue Zones Committee |
| 2016 | Member, Indigenous Health and Wellness Symposium Planning |
| | Committee |
| 2016 | Health & Wellness LLC (Living Learning Communities) Faculty |
| | Mentor |
| 2016 | Chair, TPRC (Tenure & Promotion Review Committee) UHH |
| 2016 | Member, Assistant Professor – Kinesiology & Exercise Sciences, |
| | Search Committee at UHH |
| 2016 | Member, Assistant Professor – Kinesiology & Exercise Sciences; |
| | Health Promotion Track, Search Committee at UHH |
| 2016 | Member, Living Learning Community Program Specialist, Search |
| | Committee at UHH |
| 2015 - 2016 | Member, Panel of Referees, UH System |
| 2015 | Health & Wellness LLC (Living Learning Communities) Faculty |
| | Mentor |

| 2015 | Chair, Open Rank Professor in Kinesiology & Exercise Sciences, |
|-------------|--|
| | Search Committee at UHH |
| 2015 | Chair, Principle/Poʻo Kumu of Kua O Ka Lā Public Charter |
| | School, Search Committee |
| 2014 - 2017 | Member, Dissertation committee of a graduate student of clinical |
| | psychology in the Department of Psychology at UHM |
| 2014 - 2015 | Co-Chair, Department of Kinesiology & Exercise Sciences at |
| | UHH |
| 2014 | Member, Division Personal Committee, SSC at UHH |
| 2014 | Member, ALEX Excellence in Applied Learning Teaching Award |
| | Evaluation Committee |
| 2014 | Reviewer for Applicant for Contract Renewal |
| 2014 | Acting Division Chair, Social Sciences Division at UHH |
| 2012 - 2014 | Chair, Department of Kinesiology & Exercise Sciences at UHH |
| 2013 - 2017 | Vice President, Local School Board of Kua O Ka Lā Public |
| | Charter School |
| 2013 - 2014 | Chair, Assistant Professor in Kinesiology & Exercise Sciences, |
| | Search Committee at UHH |
| 2013 | Member, Division Personal Committee, SSC at UHH |
| 2012 - 2013 | Sport Psychology Consultant for Women Softball Team at UHH |
| 2012 - 2013 | Member, Assistant Professor in Nursing, Search Committee at |
| | UHH |
| 2012 | Member, Student Health and Wellness Program, Native |
| | Hawaiian Focus Group |
| 2012 - 2018 | Member, Academic Committee, Kua O Ka Lā Public Charter |
| | School |
| 2012 - 2018 | Member, Local School Board of Kua O Ka Lā Public Charter |
| | School |
| 2012 - 2015 | Member, inaugural UH Hilo Applied Learning Experience (ALEX) |
| | Advisory Committee |
| 2012 – 2021 | Advisor: UHH Canoe Club |
| 2012 | Member, Health & Wellness Director for the Student Life Center |
| | Selection Committee at UHH |

| 2012 | Member, Master thesis committee of a graduate student of |
|----------------|---|
| | clinical psychology in the Department of Psychology at UHM |
| 2011 - 2015 | Member, Campus Curriculum Review Committee, CAS |
| | Representative |
| 2010 - 2011 | Member, Assistant Professor in Kinesiology & Exercise Sciences |
| | Search Committee at UHH |
| 2010 - present | Member, Selection Committee, German Academic Exchange |
| | Service (DAAD), New York |
| 2009 - 2010 | Chair, Department of Kinesiology & Exercise Sciences at UHH |
| 2009 – 2021 | Member, Advisory Board for Men of Strength at UHH |
| 2009 | Chair, Division Personal Committee, SSC at UHH |
| 2008 - 2010 | Member, Hawai'i Charter School Review Panel |
| 2008 - 2009 | Member, Accountability Committee, Hawai'i Charter School |
| | Review Panel |
| 2008 - 2009 | Member, Application Committee, Hawai'i Charter School Review |
| | Panel |
| 2008 - 2009 | UH Hilo Faculty Congress Representative at Student Life Centre |
| | Advisory Committee at UHH |
| 2008 - 2010 | CAS Representative, UH Hilo Faculty Congress |
| 2008 - 2009 | Member, Athletic Director Search Committee at UHH |
| 2008 - 2009 | Member, Assistant Professor in Kinesiology & Exercise Sciences |
| | Search Committee at UHH |
| 2008 - 2009 | Member, Search Committee for Clerical Assistant for the Charter |
| | School Review Panel |
| 2008 | Advisor: Hawaiian Kinoball Organization – Registered |
| | Independent Student Organization (RISO) |
| 2008 | Member, EEO/AA Director Search Committee at UHH |
| 2008 | Member, Hawai'i Charter School Administrative Office, Executive |
| | Director Search Committee. |
| 2007 - present | Member, Uluākea, Curriculum Transformation, Kīpuka |
| 2006 - 2008 | Chair, `Ike A`o – UH Hilo Teaching Seminar |
| 2006 - 2009 | Member, UH Hilo Athletic Advisory Board |
| 2006 | Member, Pharmacy and Health Sciences Librarian Search |
| | Committee at UHH |

| 2005 - 2007 | Member, Library Advisory Committee at UH Hilo |
|-------------|--|
| 2004 - 2005 | Member, Master thesis committee of a graduate student of |
| 2004 2003 | clinical psychology in the Department of Psychology at UHM |
| 2004 - 2005 | Member, Program Planning Committee for LIKE MINDS Focus |
| 2004 - 2003 | |
| 2004 2005 | on Positive Coaching Alliance, Spring 2005 |
| 2004- 2005 | Acting Director Hochschulsport (<i>Intramural Sport</i>) University of |
| 0000 0004 | Stuttgart |
| 2003- 2004 | Acting Associate Director Hochschulsport (Intramural Sport) |
| | University of Stuttgart |
| 2002-2004 | Chair, Committee "AK-Sport" (Working Group Sport) Department |
| | of Sport Science, University of Stuttgart |
| 2002-2004 | Member, Committee "Festkomitee – 175 Jahre Universität |
| | Stuttgart" (Feast Committee – 175 Years University of Stuttgart) |
| | University of Stuttgart |
| 2001-2004 | Chair, "Internationale Beziehungen" (International Affairs) |
| | Department of Sport Science, University of Stuttgart |
| 2001- 2004 | Member, Committee "Verhalten, Erziehung und |
| | Gesundheitsheitsförderung" (Behavior, Education and Health |
| | Promotion) University of Stuttgart |
| 2001- 2004 | Member, Committee "Hochschulssport" (Intramural Sport) |
| | University of Stuttgart |
| 2001- 2004 | Member, Committee "Bauausschuss des IFS" (Planning and |
| | Building Control Office IFS) University of Stuttgart |
| 2001- 2002 | Member, Committee "Action now – fit for future" Evaluation of the |
| | company-facilitated sports activities of DaimlerChrysler Germany |
| 2000- 2004 | Chair, Committee "Kompendium – Gesundheitsförderung für |
| | Auszubildende" (Compendium – Health Promotion for Trainees) |
| 1999- 2001 | Member, Committee "Wissenschaftlicher Nachwuchs" (Scientific |
| | Junior Researchers) University of Tuebingen |
| 1999- 2001 | Member, Committee "Arbeitsgemeinschaft Praevention und |
| | Gesundheitsfoerderung ARGE PuG" (<i>Working Group Prevention</i> |
| | and Health Promotion) University of Tuebingen |

| 1999- 2001 | Member, Committee "Arbeitsbereich Sozial- und |
|------------|---|
| | Gesundheitswissenschaften" (Social and Health Sciences) |
| | University of Tuebingen |
| 1996- 1999 | Member, Committee "Doktoranden Kolloquium" (Ph.D. Program) |
| | University of Tuebingen |
| 1996- 1998 | Member, Committee "Ueberregionales Kolloquium" (State Ph.D. |
| | Program) |

Publications

- Barkhoff, H. (in review). Crossing the Ka'iwi Channel. Spirituality in Outrigger Canoe Paddling.
- Barkhoff, H. (2022). 2022 AKA Inclusive Excellence Award Indiana University Purdue University Indianapolis, Department of Kinesiology. *Kinesiology Today*, *15*(2), 1-2.
- Russel, J.A., Gonzales, L.D., & Barkhoff, H. (2021). Demonstrating Equitable and Inclusive Crisis Leadership in Higher Education. *Kinesiology Review*. Advance online publication. https://doi.org/10.1123/kr.2021-0051.
- Mahar, M.T., Baweja, H., Atencio, M., Barkhoff, H., Duley, H.Y., Makuakāne-Lundin, G., McClain, Z.D., Pacheco, M., Wright, E. M., & Russell, J. (2021). Inclusive Excellence in Kinesiology Units in Higher Education. *Kinesiology Review*. Advance online publication. https://doi.org/10.1123/kr.2021-0042.
- Amrhein, M., Barkhoff, H., & Heiby, E.M. (2021). The effects of an ocean surfing course intervention on spirituality and depression. *The Sport Journal*, 22.
- Barkhoff, H. (2021). AKA Inclusive Excellence Award 2020-2021. *Kinesiology Today, 14*(1), 12.
- Thiel, A., Thedinga, H.K., Barkhoff, H., Giel, K.E., Schweizer, O., Thiel, S.B., & Zipfel, S. (2018). Physical (In)Activity of Groups in Leisure Settings - a Contrast Group Analysis. *BioMedCentral Public Health*, 16:689 https://doi.org/10.1186/s12889-016-3392-3
- Amrhein, M., Barkhoff, H., & Heiby, E.M. (2016). Spirituality, Depression, and Anxiety among Ocean Surfers. *Journal of Clinical Sport Psychology*, *10*, 155 -171.
- Thiel, A., Thedinga, H.K., Thomas, S.L., Barkhoff, H., Giel, K.E., Schweizer, O., Thiel, S.B., & Zipfel, S. (2016). Have adults lost their sense of play? An observational study of the social dynamics of physical (in)activity in German and Hawaiian leisure settings. *BioMedCentral Public Health*, 16:689, http://bmcpublichealth.biomedcentral.com/articles/10.1186/s12889-016-3392-3

- Kwak, J., Amrhein, M., Barkhoff, H., & Heiby, E.M. (2015). Daily self-monitoring of physical leisure activities and health practices, self-concept, and quality-of-life. *The Sport Journal, 15*(5).
- Barkhoff, H., & Tangarō, T. (2013). Spirituality in Imagery. Application of the Hawaiian Ki'i Concept into Sport Psychology. *International Journal of Religion and Sport, 2,* 59-68.
- Barkhoff, H. & Heiby, E. (2010). The Relations between Self-Efficacy, Competition Success, Delight, Self-Esteem, and Body-Care Among Elite Artistic Roller Skaters. *Journal of Behavioral Health, and Medicine, 1,* 43-51.
- Barkhoff, H., Heiby, E., & Pagano, I. (2010). Mood-Regulation Intervention: Two Season Long Case Study of a Training Champion vs. a Competitor Type Athlete in Artistic Roller Skating. *Journal of the American Board of Sport Psychology, 2,* 1-20,

http://www.americanboardofsportpsychology.org/Portals/24/Barkhoff_et_al_2_22 _2010.pdf

- Barkhoff, H., & Tangarō, T. (2009). Integrating Culture into the Teaching of Sport Psychology in Hawaii. In S. McCarthy, V. Karandashev, M. Stevens, A. Thatcher, J. Jaafar, K. Moore, A. Trapp, & C. Brewer. *Teaching Psychology around the World, Vol. 2* (pp.450-455). Newcastle: Cambridge.
- Barkhoff, H. (2008). Kinesiology and Exercise Sciences at University of Hawai'i at Hilo. "Going Global": International Opportunities for Young Sport Scientists Ze-phir (15), 24-26.
- Barkhoff, H., & Tangarō, T. (2008). Uluākea Hawai'i Place-Based Educational Teaching of Sport Psychology. In V. Karandashev (Ed.) *Third International Conference on the Teaching of Psychology Conference Proceedings*. Saint Petersburg (pp. 59-60).
- Barkhoff, H., Heiby, E. & Pagano, I. (2007). Self-Regulation Skills of a Competitor Type vs. a Training Champion Athlete in Artistic Roller Skating: A Season Long Case Study in Elite Sport Competitions. Athletic Insight, 9. www.athleticinsight.com/Vol9Iss2/SelfRegulationRollerSkating.htm
- Barkhoff, H., Heiby, E., & Pagano, I. (2007). A Season Long Case Study of Self-Regulation Skills and Success in Elite Sport Competitions. In Y. Theodorakis, M. Goudas, & A. Papaioannou (Eds.) Sport and Exercise Psychology: Bridges Between Disciplines and Cultures. 12th European Congress of Sport Psychology. University of Thessaly, Greece (pp. 442-444).

- Barkhoff, H., Pagano, I. & Heiby, E. (2007). Longitudinal analyses of the effects of mood on performance as a function of practice versus competition conditions: A season long study of artistic roller skaters. *Journal of the American Board of Sport Psychology, 1,* 1 – 14, www.americanboardofsportpsychology.org/Portals/24/ABSP-JournalBarkhoff1.pdf
- Barkhoff, H., Hochwald, H. & Germone, M. (2006). CAMI Computer Assisted
 Mobile Interview: A Pilot Study of three Elite Athletes in Artistic Roller and Figure
 Skating. *Refeld (Revista Brasileira de Educação Física, Esporte, Lazer e Dança) The Brazilian Journal of Physical Education, Sport, Leisure, and Dance, 1* (4), 88-94.
- Barkhoff, H. (2006). Living & Surfing Paradise University of Hawai'i at Hilo. *Line Up,* 23, 18-19.
- Barkhoff, H. & Heiby, E. (2006). Self-efficacy and performance, mood, self-concept, and body-concept during a world championship in artistic roller skating" In 26th International Congress of Applied Psychology Proceedings (p. 292).
- Barkhoff, H., Heiby, E., & Pagano, I.S. (2006). Two Years Long Case Study of Mood of a "Training Champion" vs. a World Champion in Artistic Roller Skating. In 26th International Congress of Applied Psychology Proceedings (p. 293).
- Pagano, I., Barkhoff, H., Heiby, E. & Schlicht, W. (2006). Dynamical Modeling of the Relations between Leisure Activities and Health Indicators. *Journal of Leisure Research, 38* (1), 61-77.
- Barkhoff, H., Pagano, I.S., & Heiby, E. (2005). Mood of a World Champion vs. a Training Champion in Artistic Roller Skating. In *ISSP 11th World Congress of Sport Psychology Proceedings*.
- Barkhoff, H. (2004). Squad-Skating. In S. Pape-Kramer (Ed.). Crossover-Sport. Innovatives für Unterricht und Praxis mit Jugendlichen im Bereich Bewegungsgestaltung (Crossover-Sport. Innovative Physical Education Methods for Pupils in Theory and Praxis) (pp.62-75). Schorndorf: Hofmann.
- Barkhoff, H., Berlin, J., Hanser-Cichos, P., Porten, P., Stroh, M., & Roth, S. (2004). Kompendium. Gesundheitsfoerderung fuer Auszubildende und Schülerinnen und Schüler im Berufsvorbereitungsjahr (Compendium. Health Promotion for Trainees and Students at Vocational Schools). Stuttgart: Kultusministerium-Druck.

Barkhoff, H. & Heiby, E. (2004). Differences in Mood Among Elite Athletes in Artistic Roller, Artistic Figure and Inline Speed Skating Before and After Competition. *European Journal of Sport Science, 4*, 22-32.

Barkhoff, H. & Heiby, E.M. (2004). Differences in Self-concept, Body-concept, and Mood between Training Champion and Competitor Type Athletes in Artistic Roller and Figure Skating. *Athletic Insight, 6. www.athleticinsight.com/Vol6Iss1/DifferencesinSelf-conceptBodyconceptMoodRollerFigureSkating.htm*

- Barkhoff, H. & Heiby, E.M. (2004). Self-concept and body concept in regard to competitive achievement of elite athletes in artistic roller and figure skating. In H.W. Marsh, J. Baumert, G.E. Richards & U. Trautwein, (Eds.) *Self-concept, motivation and identity: Where to from here?* Western Sydney, Australia: Self Research Centre (pp. 38 44).
- Barkhoff, H. & Wagner, U. (2004). Die besten Surfer der Welt (*The best surfers*). *Line Up, 19*, 12-14.
- Barkhoff, H., Berlin, H.-J. & Roth, S. (2003). Gesundheitsförderungsmaßnahmen mit Schülern an beruflichen Schulen (Health Promotion Programms for Trainees at Vocational Schools). Landesinstitut für Erziehung und Unterricht Stuttgart (Ed.), *Informationsdienst zur Suchtprävention, 14*, 25-45.
- Barkhoff, H. (2002). Trainingsweltmeister und Wettkampftypen im Roll- und Eiskunstlauf. Eine persönlichkeitspsychologisch orientierte Studie im Hochleistungssport (Trainingchampions and Competitor Types in Roller and Figure Skating. A Study regarding the Personality of Roller and Figure Skaters in Top Level Sport). *Leistungssport, 5,* 11-18.
- Barkhoff, H. (2002). Localism & Aloha-Spirit Surfen auf Hawai'i (*Localism and Aloha-Spirit Surfing on Hawai'i*). *Line Up, 15*, 8-12.
- Barkhoff, H., & Schlicht, W. (2002). Gesundheitsfoerdung fuer Auszubildende (Health Promotion for Trainees). In Informationszentrum Sozialwissenschaften (Ed.). Das kranke Gesundheitswesen und seine Heilungschancen/2 (The Morbid Health Care System and Chances for its Recovery) (pp.58-59). Bonn: Informationszentrum Sozialwissenschaften.
- Barkhoff, H. (2001). Art in Artistic Roller/Ice Skating. *Rollerskatersgazette*, www.rollerskatersgazette.com/Art.htm
- Barkhoff, H. (2001). In Search of the Art in Roller and Figure Skating. Sports Efficiency and the Ability of Artistic Expression. *IRSTA-Newsletter*, *2*, 3-4.

- Barkhoff, H. (2001). En Bùsqueda del Arte en el Patinaje sobre Ruedas. Eficiencia Deportiva y la Capacidad de la Expresión Artistica. *IRSTA-Newsletter (spanish version), 2*, 3-4.
- Barkhoff, H. (2001). Hoffnung auf Erfolg versus Angst vor Misserfolg. Zur
 Uebernahme von Verantwortung bei der Persoenlichkeitsentwicklung von
 Kindern und Jugendlichen im Hochleistungssport (Aspiration for Success versus
 Fear for Failure. Taking Responsibility regarding the Development of Personality
 of Children and Adolescents in Competitive Sports). *Eissport-Magazin, 2*, 7-11.
- Barkhoff, H. (2000). Handlungskontrolle und Selbstkonzept(e) von Hochleistungssportlern im Roll- und Eiskunstlauf in Trainings- und Wettkampfsituationen (Action Control and Self Concept(s) of top level Roller and Figure Skaters in Training and Competition). Egelsbach, Frankfurt a.M., Muenchen, New York: Haensel-Hohenhausen.
- Barkhoff, H. (2000). Auf der Suche nach der Kunst. Sportliche Leistungsfaehigkeit und kuenstlerische Ausdrucksfaehigkeit – so hat Katarina Witt die Massen fasziniert (Looking for Sports Efficiency and Artistic Expression – thus Katarina Witt fascinated the audience). *Eissport-Magazin, 7*, 12-13.
- Barkhoff, H. (2000). Auf der Suche nach der Kunst im Rollkunstlauf (The Art in Artistic Roller Skating). *Rollsport life, 2*, 6-8.
- Barkhoff, H. (1999). Selbstkonzept und Handlungskontrolle im Hochleistungssport. In J.P. Janssen, (Ed.) Leistung und Gesundheit. Themen der Zukunft. (Achievement and Health. Topics for the Future). Kiel, Germany: Lehrstuhl fuer Sportpsychologie (p. 62).
- Barkhoff, H. (1999). "Wettkampftypen" und "Trainingsweltmeister" im Roll- und Eiskunstlauf (Competitor Types and Training Champions in Roller and Figure Skating). *Rollsport life, 11*, 11-13.

Unpublished Manuscripts

- Barkhoff, H. Crossing the Ka'iwi Channel. Spirituality in Outrigger Canoe Paddling. 2019.
- Barkhoff, H. Zur Theorie und Diagnostik der Handlungskontrolle im Sport. Aufgezeigt am Beispiel von Rollkunstlaeufern im Hochleistungssport (Theory and Diagnostics of Action Control in top level Competitive Sports). 1995.
- Barkhoff, H. Fragebogen zur Wettkampfsituation von Roll- und Eiskunstlaeufern (Questionnaire for Roller and Figure Skaters in Situation of Competition). 1998.

- Arnscheid, R., Barkhoff, H., Hoffmann, A., Schlicht, W. Gesundheitsförderung für Auszubildende. Abschlussbericht der Evaluation (Health Promotion for Trainees. Final Report of the Evaluation). 2001.
- Arnscheid, R., Barkhoff, H., Hoffmann, A., Schlicht, W. Gesundheitsförderung für Auszubildende und im Bauhandwerk. Abschlussbericht der Evaluation (Health Promotion for Trainees and in Trade. Final Report of the Evaluation). 2001.

Convention Presentations

| 03/25/99 05/10/99 07/12/99 | DVS-Seminar at University of Leipzig (Germany). Research-Seminar at University of Kiel (Germany). Oral Presentation "Selbstkonzept und Handlungskontrolle im Hochleistungssport" (<i>Self Concept and Action Control in Competitive</i> <i>Sport</i>) by Barkhoff, H. at ASP-Congress "Leistung und Gesundheit" (<i>Achievement and Health</i>) in Oslo (Norway). |
|----------------------------------|--|
| 11/24/00 | Oral Presentation "Modellprojekt Gesundheitsfoerderung fuer Auszubildende" (<i>Applied Model of Health Promotion for Trainees</i>) by Barkhoff, H., Arnscheid, R., Schlicht, W., & Schmitz, A. at Landes- Symposium in Tuebingen (Germany). |
| 07/24/01 | Oral Presentation/ Keynote Speaker "Gesundes Verhalten – Motivieren und Binden" (<i>Health Behavior – Motivation and Compliance</i>) by Barkhoff, H. at IKK-Symposium "Health-Promotion" in Stuttgart (Germany). |
| 11/15/01 | Oral Presentation/ Keynote Speaker "Gesundheitsfoerderung fuer Auszubildende" (<i>Health Promotion for Trainees</i>), by Barkhoff, H. at Health-Conference of the "Landesaerztekammer" in Stuttgart (Germany). |
| 10/17/02 | Poster Presentation – "A Study of Health Behavior, Adjustment, and Leisure Activity" by Barkhoff, H., Rojas, R., Heiby, E. & Schlicht, W. at Olympia 2012 Congress in Stuttgart (Germany). |
| 06/28/03 | Poster Presentation – "Neue Wege und Konzepte des Hochschulsports" (<i>New Ways and Concepts for the Intramural Sport</i>) by Barkhoff, H. at University of Stuttgart in Stuttgart (Germany). |
| 5/27-30/4 | Poster Presentation "Effect Of Leisure Activities Upon Health Behaviors Supports The Maladaptive Behavior Determinism Theory" by Pagano, I.S., Heiby, E., Barkhoff, H. & Schlicht, W. at the convention of the American Psychological Society in Chicago, Illinois (USA). |
| 07/4-7/04 | Oral Presentation "Self-Concept and Body-Concept in regard to Competitive Achievement of Elite Athletes in Artistic Roller and Figure Skating" by Barkhoff, H. & Heiby, E. at the 3rd International Biennial SELF Research Conference in Berlin (Germany). |
| 10/28/04 | Poster Presentation "A Cross Cultural Study of Health Compliance Behavior, and Leisure Activity in a Hawai'i and a German Sample" by Barkhoff, H., Rojas, R., Heiby, E. & Schlicht, W. at the 2 nd annual Kamehameha Schools Research Conference on Hawaiian Well-being in Keaau, Hawai'i (USA). |

| 05/29/05 | Poster Presentation "Support for the Health Compliance Model-II Across Cultures" by Lukens, C., Heiby, E., Barkhoff, H., Schlicht W., & Rojas R. at the annual convention of the Association for Behavior Analysis in Chicago, Illinois (USA). |
|----------|---|
| 08/10/05 | Poster presentation "Additional psychometric support for the Health Behavior Schedule –II" by Lukens, C., Heiby, E., Barkhoff, H., Schlicht, W., & Rojas, R. at the annual meeting of the American Psychological Association, Honolulu, HI, (USA). |
| 08/15/05 | Poster Presentation "Mood of a World Champion vs. a Training Champion in Artistic Roller Skating" by Barkhoff, H., Pagano, I.S., & Heiby, E. at the ISSP 11 th World Congress of Sport Psychology in Sydney (Australia). |
| 08/20/05 | Poster Presentation "Cross-Validation of an English and German Version of the HBS-II" by Lukens, C., Heiby, E., & Barkhoff, H. at the 113th Convention of the American Psychological Association, Washington, D.C. (USA). |
| 05/18/06 | Oral Presentation "Exercise and Health Promotion" by Barkhoff, H. Invited Primary Speaker at Pulama I Ke Ola - Healthcare Conference, Hilo (USA). |
| 05/18/06 | Oral Presentation "Sports for life" by Barkhoff, H. Invited Primary |
| 07/18/06 | Speaker at Pulama I Ke Ola - Healthcare Conference, Hilo (USA). Oral Presentation "Two Years Long Case Study of Mood of a "Training Champion" vs. a World Champion in Artistic Roller Skating" by Barkhoff, H., Heiby, E., & Pagano, I.S. at the 26 th International Congress of |
| 07/19/06 | Applied Psychology, Athens (Greece). Oral Presentation "Self-efficacy and performance, mood, self-concept, and body-concept during a world championship in artistic roller skating" by Barkhoff, H., & Heiby, E. at the 26 th International Congress of Applied Psychology, Athens (Greece). |
| 08/13/06 | Poster Presentation "Validation of Self-Reported Compliance Scores on the Health Behavior Schedule-II" by Lukens, C., Heiby, E., & Barkhoff, H. at the 114th Convention of the American Psychological Association, New Orleans, LA. (USA). |
| 03/02/07 | Poster Presentation "Daily Self-Monitoring Data Collection & Feedback through CAMI (Computer Assisted Mobile Interview) in Health & Sport Psychology" by Barkhoff, H. & Hochwald, H. at the Fulbright Academy of Science & Technology 2007 Annual Conference: Implementing the U.N. Millennium Development Goals, Panama City, (Panama). |
| 08/03/07 | Oral Presentation "Application of the Hawaiian Ki'i concept into imagery of elite athletes in modern sport psychology" by Barkhoff, H. & Taupouri, T. at the Popular Culture Association and American Culture Association |
| 09/03/07 | International Conference, Reykjavik (Iceland). Oral Presentation "A Season Long Case Study of Self-Regulation Skills and Success in Elite Sport Competitions" by Barkhoff, H., Heiby, E., & Pagano, I. at the 12 th European Congress of Sport Psychology "Sport and Exercise Psychology: Bridges Between Disciplines and Cultures", |
| 10/25/07 | Halkidiki (Greece). Oral Presentation "Application of Ki'i into Place Based Educational Introduction of Imagery in Sport Psychology" by Barkhoff, H. & Tangarō, T. at the 38th Annual NIEA Convention, Honolulu, Hawai'i (USA). |

| 05/25/08 | Poster Presentation "Predictors of Compliance to Health Habits Vary Across Cultures" by Heiby, E., Frank, M., Lukens, C., Barkhoff, H, & Cho, S. at the 34th Annual Convention of the Association for Behavior Analysis International, Chicago (USA). |
|----------|---|
| 07/12/08 | Oral Presentation "Uluākea – Hawai'i Place-Based Educational Teaching of Sport Psychology" by Barkhoff, H. & Tangarō, T. at the Third International Conference on the Teaching of Psychology in St. Petersburg (Russia). |
| 03/03/09 | Oral Presentation "Hawai'i Place Based-Education for Exercise and Health" by Barkhoff, H. & Tangarō, T. at the 11 th Pacific Science Inter- Congress – Pacific Countries and their Ocean: Facing Local and Global Changes – in Papeete, Tahiti, (French Polynesia). |
| 05/22/09 | Oral Presentation "Mahele Olakino/Ho'oikaika Kino – Physical Activity & Health" by Barkhoff, H. Invited Primary Speaker at Pulama I Ke Ola - Healthcare Conference, Hilo (USA). |
| 07/06/10 | Oral Presentation "Hawai'i Indigenous Place-Based Approach to Physical Education" by Barkhoff, H. at FIEP Oceania Regional Conference – Promoting Physical Education in Pacific Island States - in Suva, Fiji. |
| 09/07/10 | Round Table Discussion "Strategies for Developing an Indigenous Health Promotion Program at the University of Hawai'i at Hilo " by Gail Makuakane & Harald Barkhoff at the 6 th Gathering of the International Health Conference themed "Healing Our Spirits Worldwide" in Honolulu (USA). |
| 11/21/11 | Poster Presentation "Reclaiming Spirituality in Sport Psychology – A Hawaiian Perspective" by Barkhoff & Tangarō at the 2011 Caribbean Regional Conference of Psychology – Psychological Science & Well- Being: Building Bridges for Tomorrow in Nassau (Bahamas). |
| 05/09/13 | Poster Presentation "Crossing the Channel – Spirituality in Outrigger Canoe Paddling" by Barkhoff at the 45th Annual Conference on Applied Sport Psychology (ASP) in Halle (Germany). |
| 05/09/13 | Poster Presentation "Relations between Physical Leisure Activities & Psychological Indicators" by Amrhein, Kwak, Barkhoff, and Heiby at the 45th Annual Conference on Applied Sport Psychology (ASP) in Halle (Germany). |
| 03/24/14 | Oral Presentation "Paddling into Health" by Barkhoff, H. Invited Primary Speaker at Pulama I Ke Ola - Healthcare Conference, Hilo (USA). |
| 03/23/15 | Panel Discussion "Cultural Sensitivity in the Context of Public Health in Hawai'i" by Bardwell-Jones, C., Meyer, M.A., Barkhoff, H., & Marusek, S. at 16 th Annual Native Hawaiian Education Association Convention, Kaneohe (USA). |
| 11/18/15 | Poster Presentation "Hoe wa'a & he'e nalu - Spirituality in outrigger canoe paddling & surfing in Hawai'i" by Barkhoff, H., Amrhein, M., & Heiby, E. M. at Healing Our Spirit Worldwide - The Seventh Gathering, Mauri Ora in Kirikiriroa, Hamilton, Aotearoa (New Zealand). |
| 01/27/18 | Poster Presentation "Uluākea & Hawai'i Papa O Ke Ao – Indigenizing Kinesiology" by Barkhoff, H. at AKA Leadership Conference in Denver (USA). |
| 06/06/18 | Panel Discussion "Indigenizing Instruction and Curricula" at the Native American Student Advocacy Institute (NASAI) Conference in Honolulu (USA). |

| 03/21/19 | "Weaving the Ka'ao of Ki'i and Academia" by Barkhoff, H. at He Au Honua Conference in Kahului, Maui (USA). | | | |
|------------|--|--|--|--|
| 06/06/20 | "Spirituality & Well-Being", Pulse Presentation by Barkhoff, H. at Uluākea Virtual Symposium I. | | | |
| 07/03/20 | "Uluākea: Inspiring Faculty to Indigenize the University of Hawai'i at Hilo and Hawai'i Community College" by Makuakan, G., Barkhoff, H., Karides, M., Kapp, D., Takabayashi, M., & McCormick, R. at Annual Native Hawaiian Education Association Virtual Convention. | | | |
| 7/23/20 | Facilitator Kīpaepae at Uluākea Virtual Symposium II. | | | |
| 1/28/21 | Interactive Activity "Equitable and Inclusive Crisis Leadership" by Gonzales, L., Barkhoff, H., & Russel, J. at 14 th Annual Leadership Workshop of the American Kinesiology Association, Virtual. | | | |
| 1/28/21 | "AKA Inclusive Excellence Award" presented by Barkhoff, H. at 14 th Annual Leadership Workshop of the American Kinesiology Association, Virtual. | | | |
| 1/28/21 | Panel Discussion "AKA Inclusive Excellence: University of Hawai'i at Hilo" by Barkhoff, H., Duley, H.Y., Makuakane-Lundin, G.M., Pacheco, M., & Tangaro, T. at 14 th Annual Leadership Workshop of the American Kinesiology Association, Virtual. | | | |
| 3/24-26/21 | Participant - 2021 AAC&U Virtual Conference on Diversity, Equity, and Student Success, Virtual. | | | |
| 4/28-30/21 | Participant - WSCUC's Accreditation Resource Community Conference, Virtual. | | | |
| 5/18/21 | Oral Presentation – "Wa'a Hawai'i in Academia" by lokepa, D., & Barkhoff, H. at Virtual Ka'ao - First Year Experience Institute, Virtual. | | | |
| 1/27/22 | Oral Presentation – "Diversity, Equity, and Inclusion – Student Voices" at AKA (American Kinesiology Association) Annual Workshop – Leadership for the future: Vision, values, and practice, Virtual. | | | |
| 1/27/22 | Oral Presentation – "Inclusive Excellence Award" at AKA (American Kinesiology Association) Annual Workshop – Leadership for the future: Vision, values, and practice, Virtual. | | | |
| 3/18/22 | Oral Presentation – "Pathways to Decolonizing and Indigenizing Academia" by Duley, H.Y., Barkhoff, H., & Stotter, J. at AAC&U Conference on Diversity, Equity, and Student Success, New Orleans, USA. | | | |

Invited Talks and Workshops

- 10/03/99 Seminar for National Coaches in Figure Skating in Oberstdorf (Germany)
- 10/15/99 Research-Seminar at University of Tuebingen in Offenhausen (Germany)
- 11/21/99 Seminar for National Coaches in Inline Speed Skating in Berlin (Germany)
- 12/07/99 Seminar for Snowboarding instructors in Boeblingen (Germany)
- 01/15/00 Seminar for Inline Speed Skating instructors in Spaichingen (Germany)
- 02/05/00 Seminar for National Coaches in Inline Speed Skating in Darmstadt (Germany)
- 04/02/00 Seminar for National Coaches in Roller and Inline Speed Skating in Darmstadt (Germany)

| 04/29/00 | International World Cup Inline Speed Skating in Gross-Gerau (Germany) |
|---------------|---|
| 06/04/00 | Seminar for National Coaches in Figure Skating in Dortmund (Germany) |
| 07/10/00 | International Skating Seminar in Garmisch-Partenkirchen (Germany) |
| 07/01/00 | European Championships in Inline Speed Skating in Latina (Italy) |
| 11/26/00 | Seminar for Coaches in Roller Skating in Osnabrueck (Germany) |
| 03/16/01 | Research-Seminar at University of Tuebingen in Offenhausen |
| | (Germany) |
| 04/05/01 | International CEPA-Seminar in Viana Do Castello (Portugal) |
| 10/09/01 | Evaluation "Action now – fit for future" at DaimlerChrysler in Stuttgart (Germany) |
| 11/23/01 | "Fit in die Praxis" IKK-Health-Workshop in Heilbronn (Germany) |
| 06/05/02 | "Sport Psychology" at University of Tuebingen (Germany) |
| 11/16/02 | Seminar for Coaches in Roller Skating in Hamburg (Germany) |
| 11/17/02 | Seminar in Sport Psychology for Roller Skaters in Hamburg (Germany) |
| 05/08/03 | "Research in Health Science" at University of Tuebingen (Germany) |
| 01/30/04 | "Introduction in Exercise and Sport Psychology" Seminar for National |
| | Coaches in Roller and Inline Speed Skating in Darmstadt (Germany) |
| 01/31/04 | "Introduction in Physical Education Pedagogy" Seminar for National |
| | Coaches in Roller and Inline Speed Skating in Darmstadt (Germany) |
| 02/01/04 | "Applied Psychology of Effective Coaching" Seminar for National |
| | Coaches in Roller and Inline Speed Skating in Darmstadt (Germany) |
| 06/15/05 | "Leben und Studieren in Hawai'i" (<i>Life and Study in Hawai'i</i>). Oral |
| | presentation at the Volkshochschule (Outreach College) Rheine |
| | (Germany) |
| 06/23/05 | "Study & Current Research at the University of Hawai'i @ Hilo". Oral |
| 0.4.10 = 10.0 | presentation at the University of Stuttgart (Germany) |
| 01/25/06 | "Nutrition in Sports". Oral presentation for Hilo Aquatic Swim club in |
| 00/00/00 | Hilo, Hawaii (USA) |
| 03/22/06 | "Motivation in Competitive Sports". Oral presentation for Hilo Aquatic |
| 00/40/00 | Swim club in Hilo, Hawai'i (USA) |
| 06/12/06 | "Self-efficacy, self-regulation skills, and mood states predict skaters' |
| | performance during championship competitions". Oral presentation at |
| 00/17/06 | University of Bern (Switzerland) "Nutrition Education" Registring Cummings' facus group at ADA Madia |
| 09/17/06 | "Nutrition Education". Benjamin Cummings' focus group at ADA. Media Focus Group in Honolulu, Hawai'i (USA) |
| 10/25/06 | "Nutrition in Swimming". Oral presentation at Waiakea High School in |
| 10/23/00 | Hilo, Hawai'i (USA) |
| 11/16/06 | "Peak Performance in Sports". Oral presentation at UH Hilo – Athletics, |
| 11/10/00 | Hawai'i (USA) |
| 11/29/06 | "Food logs in Sports". Oral presentation for Hilo Aquatic Swim club at |
| 11/20/00 | Hilo High School, Hilo, Hawai'i (USA) |
| 01/05/07 | "Sport Psychology in Baseball". Oral presentation/Workshop at UH Hilo |
| 01/00/01 | – Athletics, Hawai'i (USA) |
| 3/27&28/07 | Native Hawaiian Education Association Conference at Chaminade |
| 0,210,20,01 | University, Honolulu, Hawai'i (USA) |
| 05/08/07 | LWW Virtual Focus Group for Sports Psychology - online |
| 06/27/07 | "What to eat before the next swim meet". Oral presentation at Hilo High |
| | School, Hilo, Hawai'i (USA) |
| 07/09/07 | NCAA visitation at UH Hilo – Athletics, Hawai'i (USA) |
| | |

| 09/21/07 | "Pre-Competition Foods". Oral presentation at Hilo High School, Hilo, |
|-------------------------|--|
| 00,21,01 | Hawai'i (USA) |
| 11/16/07 | Puana Ka 'Ike Lecture Series, Huaka'i Mauka, Kona, Hawai'i (USA) |
| 03/19/08 | Kipuka – Uluakea Presentation to WASC at UH Hilo, Hawai'i (USA) |
| 04/21/08 | "Building a Campus Community for Student Success". Member of Panel |
| 04/14/08 | at Workshop with Dr. Kuh at UH Hilo, Hawai'i (USA) "Hawai'i Place-Based Educational Instruction of Sport Psychology & |
| 04/14/00 | Motor Learning". Presentation at Celebrating Faculty Innovators |
| - / - / - / - / - / - / | Luncheon at UH Hilo, Hawai'i (USA) |
| 5/21-5/26/08 | 3 Consultations with Dr Ihirangi Heke in Gisborne, Aeteoroa/New Zealand: |
| | Hourouta Waka Ama Junior World U16 girl's W6: strength / conditioning |
| | Horouta Waka Ama Junior World U19 boy's W6: strength / conditioning |
| | Horouta Waka Ama Junior World U19 boy's W1: strength / conditioning |
| | Horouta Waka Ama Junior World U19 boy's W1: Silicon Coach video |
| | analysis |
| | East Coast Basketball U17 boy's national competition: mental |
| | toughness |
| | Tolaga Bay Senior Men's running group: Strength / conditioning |
| | Tolaga Bay Senior Women's running group: Strength / conditioning |
| | Tolaga Bay Rangatahi Surf Club: Strength / conditioning |
| | Te Tairawhiti Rising Legends National Swim competitors / Dry-land swim training |
| 05/28/08 | "Place-Based Application of the Hawaiian Ki'i Concept into Sport |
| 00/20/00 | Psychology". Oral Presentation at Te Pae Rangahau Tauhokai Ahurea |
| | (Centre for Applied Cross-Cultural Research) in Te Kura Mātai |
| | Hinengaro (School of Psychology) at Victoria University Wellington |
| | (Aotearoa/New Zealand) |
| 06/13/08 | "Overcoming Injuries in Sports" Oral Presentation at HATA Symposium, |
| | Hilo, Hawai'i, (USA) |
| 07/03/08 | "Hawai'i Place-Based Education in Sport Psychology". Oral |
| | Presentation at Department of Sport & Exercise Science at University of |
| | Stuttgart (Germany) |
| 12/22/08 | "Introduction to MacBook Air and Software". Workshop at UHH (USA) |
| 12/22/08 | "Introduction to Workshop Blogs". Workshop at UHH (USA) |
| 01/09/09 | "How to use iShowU" OTDL/CCECS workshop on Laulima and |
| | instructional software at UHH (USA) |
| 01/16/09 | "How to use QuickTime Pro" OTDL/CCECS workshop on Laulima and |
| | instructional software at UHH (USA) |
| 01/23/09 | "Using iMovie" OTDL/CCECS workshop on Laulima and instructional |
| 01/20/00 | software at UHH (USA) |
| 01/30/09 | "Introduction to Laulima" workshop on Laulima at UHH (USA) |
| 04/08/09 | "Faculty Are People Toothe Day in the Life of a Professor". Workshop at UHH (USA) |
| 08/19/09 | "Kinesiology & Exercise Sciences at UHH" Oral Presentation at |
| 00/13/03 | Waiakea High School, Hilo, Hawai'i (USA) |
| 08/20/09 | "Faculty Are People Toothe Day in the Life of a Professor". |
| 00,20,00 | Workshop at UHH (USA) |
| 8/28-9/6/09 | Cultural and waka based experiential journey from instructors from |
| | Ngati Porou. Tolago Bay, (Aotearoa, New Zealand) |
| | 5 · · · · · · · · · · · · · · · · · · · |

| 0.4.10.0.14.0 | |
|---------------|---|
| 01/08/10 | "Faculty Are People Toothe Day in the Life of a Professor". |
| | Workshop at UHH (USA) |
| 1/16/13 | "Introduction to Sport Psychology". Workshop for UHH Softball Team at |
| | UHH (USA) |
| 1/24/13 | "Mental Profile in Softball". Workshop for UHH Softball Team at UHH |
| 0/10/10 | |
| 3/13/13 | "Imagery in Softball". Workshop for UHH Softball Team at UHH (USA) |
| 3/18/13 | "Men Can Stop Rape". Workshop at Hawai'i Community Office, Hilo |
| | (USA) |
| 3/21-3/23 | Conference on Applied Learning in Higher Education at Missouri |
| | Western University in St. Joseph, MO (USA) |
| 4/12/13 | "Helping students to learn by giving of themselves". Invited Talk at |
| 7/0 7/40/40 | ALEX Applied Learning Summit at UHH (USA) |
| 7/8-7/10/13 | "Moenahā Workshop" at Culture-Based Education Conference & |
| 0/7/40 | Hawaiian Education Summit 2013 in Honolulu, Hawai'i (USA) |
| 8/7/13 | "Lei Alilea Workshop" at UHH, Hawai'i (USA) |
| 9/19/13 | "Maka Kini, A Multiple-Intelligence Approach to Academic Success" |
| 40/0/40 | (Hei workshop with chant) at UHH, Hawai'i (USA) |
| 10/3/13 | "Hue Wai Hāwele, Securing the Spirit in Academia" (Making of ipu wai |
| 40/0/40 | with carrying net) at UHH, Hawai'i (USA) |
| 10/9/13 | Primary Care & Health Equity Symposium at UH Manoa, Hawai'i (USA) |
| 10/29/13 | RISE 21st Century After School Program in Hilo, Hawai'i (USA) |
| 11/14/13 | E 'Imi Kou Ala – Exploring Mayor Pathways to UHH, Hawai'i (USA) |
| 11/21/13 | Native Hawaiian Scholarship 'Aha – Kīpuka, UHH, Hawa'i (USA) "Lei" – Kīkupka, UHH, Hawai'i (USA) |
| 2/13/14 | "Lei" – Kīkupka, UHH, Hawaiʻi (USA) "'ia'ia waaving" UHH, Hawaiʻi (USA) |
| 3/12/14 | "'ie'ie weaving" UHH, Hawai'i (USA) |
| 4/11/14 | The Culture of Mele (Song) for Wellbeing by Keali'i Reichel, UHH, Hawai'i (USA) |
| 4/13/14 | Introduction to Kana Via Kokopuʻupuʻu by Kealiʻi Reichel, UHH, Hawaiʻi |
| +10/14 | (USA) |
| 4/26/14 | Diversity Symposium, Daniel K Inouye College of Pharmacy, UHH, |
| 1/20/11 | Hawai'i (USA) |
| 9/5/14 | Hilo Reigns, Hawaiʻi High School Counselors, UHH, Hawaiʻi (USA) |
| 9/20/14 | "Wahi Pana of Hilo" – Kīpuka, UHH (USA) |
| 10/14/14 | "Hawaii Island Well Being Challenge", Hawai'i County, Hilo, Hawai'i |
| | (USA) |
| 10/28/14 | "Chanting - the Art of Connecting to self and to community, Uluākea, |
| | Kīpuka, ŬHH, Hawaiʻi (USA) |
| 11/15-11/16 | /14 "Kūkulu Ola" – Hawaiian Lomilomi UHH, Hawai'i (USA) |
| 11/18/14 | Kua o ka La WASC Accreditation Pre-Visit |
| 11/18/14 | "Kīpaepae - Understanding the Role of Ceremony in Academia, |
| | Uluākea, Kīpuka, UHH, Hawaiʻi (USA) |
| 11/20/14 | Annual statewide Native Hawaiian Scholarship 'Aha Program, UHH, |
| | Hawai'i (USA) |
| 12/04/14 | "Awa, A Process for Understanding the Cycle of Knowing and |
| | Knowledge", Uluākea, Kīpuka, UHH, Hawaiʻi (USA) |
| 3/12/15 | "What is Hawaiian about…", Uluākea, Kīpuka, UHH, Hawai'i (USA) |
| 8/19/15 | "Evening of aloha for Fall 2015 Orientation", New Student Programs, |
| | UHH, Hawaiʻi (USA) |
| 8/20/15 | "Fight The Freshman 15", New Student Programs, UHH, Hawai'i (USA) |
| 8/20/15 | "Transfer Advising", CAS, UHH, Hawaiʻi (USA) |
| | |

| 0/25/45 | Hile Beigne, Hewei'i High School Courselere, HHH, Hewei'i (HSA) |
|--------------------|--|
| 9/25/15 10/7/15 | Hilo Reigns, Hawaiʻi High School Counselors, UHH, Hawaiʻi (USA) Kūkākūkā (Discussion) with Hawaiʻi Charter School Commissioner at |
| 10/7/13 | Hakipuu Learning Center, Kaneohe, Hawai'i (USA) |
| 10/10/15 | "Compliance to Health Behaviors", Invited talk to Weight losing group |
| 10/10/10 | (Dr. Cecilia Mukai) in Hilo, Hawai'i (USA) |
| 12/11/15 | Hawai'i Charter School Board Training, Hilo, Hawai'i (USA) |
| 8/5/16 | Lei Protocol and Lei Making Workshop, Hilo, Hawai'i (USA) |
| 6/20/17 | KES at UHH presented to Upward Bound High School students, Hawai'i |
| 0/20/11 | (USA) |
| 7/21/17 | KES at UHH presented to Excite Camp at UHH, Hawai'i (USA) |
| 8/9-8/11/17 | PELP – President's Emerging Leaders Program, UH System, Honolulu, |
| | Hawaiʻi (USA) |
| 1/3-4/18 | PELP – President's Emerging Leaders Program, UH System, Maui, |
| | Hawai'i (USA) |
| 2/12/18 | Building Cultural Inclusion on Campus, UH Hilo, Hawai'i (USA) |
| 2/20/18 | Transfer Day - Hawaiʻi Community College, Hawaiʻi (USA) |
| 4/6/18 | Hula Workshop, Imiloa, UHH, Hawaiʻi (USA) |
| 4/11/18 | Transfer Day – UHH, Hawaiʻi (USA) |
| 11/1/18 | Transfer Day – UHH, Hawaiʻi (USA) |
| 1/25-27/19 | "Hiring, Evaluating, and Retaining Kinesiology Faculty" at 12th Annual |
| | Leadership Workshop of the American Kinesiology Association, |
| 0/0/40 | Phoenix, Arizona (USA) |
| 3/8/19 | "What are Kinesiology & Exercise Sciences?" Pacheco/Barkhoff at |
| | Science Night/STEM 'Ohana Night at Waiakeawaena Elementary |
| C/25 20/40 | School, Hilo, Hawai'i (USA) |
| 6/25-29/19 | AAC&U 2019 Truth, Racial Healing, and Transformation Institute, Villanova University, Philadelphia (USA) |
| 6/29-7/3/19 | National Charter Schools Conference, Las Vegas (USA) |
| 7/19/19 | "KES Session 1" at Health Careers Opportunity Program, Hilo, Hawai'i |
| 1/13/13 | (USA) |
| 7/26/19 | "KES Session 2" at Health Careers Opportunity Program, Hilo, Hawai'i |
| 1720/10 | (USA) |
| 7/30/19 | "2030 Promise Plan Feedback Session – Action", DOE, Honolulu, |
| ., | Hawai'i (USA) |
| 7/30/19 | "KES at UHH" at Talking Story with Admission program, Hilo, Hawai'i, |
| | (USA) |
| 9/17/19 | [•] Complementary Medicine", UHH, Hilo, Hawai'i (USA) |
| 10/4/19 | "Andy Irons: Kissed by Gods" Panel Discussion, UHH, Hilo, Hawai'i |
| | (USA) |
| 10/21-10/24 | /19 NACSA (National Association of Charter School Authorizers |
| | Leadership Conference, St. Louis (USA) |
| 2/10/20 | Transfer Day – University of Hawai'i Maui Community College, Maui, |
| | (USA) |
| 3/30/21 | Virtual Transfer Day – University of Hawaiʻi at Hilo, (USA) |
| | |
| 0/4 4/04 | ACAD (American Conference of Academic Development) Development |
| 9/14/21 | ACAD (American Conference of Academic Deans) Deans' Institute, |
| 1/10/22 | Virtual |
| 1/19/22 | AAC&U (American Association of Colleges and Universities) Annual Meeting, Educating for Democracy, Virtual |
| | Meeting, Educating for Democracy, virtual |
| | |

| 1/25/22 | AKA (American Kinesiology Association) Annual Workshop – Leadership for the future: Vision, values, and practice, Virtual |
|---------|--|
| 4/26/22 | Deans Conference – Accreditation Review Commission on Education |
| | for the Physician Assistant, Virtual |
| 5/4/22 | "DEI & SJ Efforts at UH Hilo & Cal State Monterey Bay" Oral |
| | Presentation at University of North Carolina Charlotte, Virtual |
| 5/26/22 | "Paying Tribute to Hawai'i" Talk at NASPSA (North American Society |
| | for the Psychology of Sport and Physical Activity), Waikoloa, Hawai'i, |
| | (USA) |

Intramural & External Grants

| 1997- 1999 | "Handlungskontrolle und Selbstkonzept(e) von Hochleistungssportlern im Roll- und Eiskunstlauf in Trainings- und Wettkampfsituationen" (Action Control and Self Concept(s) of top level Roller and Figure |
|------------|--|
| | Skaters in Training and Competition) Scholarship of the |
| | "Landesgraduiertenfoerderung" (26 month fulltime), Deutschmarks |
| | 36,400.00 (US \$ 18,200.00). Principal Investigator. |
| 2005 | UHH Travel Grant (\$2000) |
| 2005-2006 | "Relations Between Leisure Activities and Health Indicators". UHH Seed |
| | Money Grant US \$ 12,411.00. Principal Investigator. |
| 2005 | "School Health Study". HMSA Foundation Grant US \$ 65,000.00. |
| | Principal Investigator. Not awarded. |
| 2005-2007 | "Sportpsychologische Eingangsdiagnostik – Entwicklung und Erprobung |
| | von drei Messinstrumenten aus dem Bereich affektiver Beanspruchung |
| | und neuartiger diagnostischer Web-Technologie" (Developing and |
| | testing of new sport psychological diagnostic measurements for athletes |
| | in high competitive sports). BISP (BundesInstitut fuer SPortwissenschaft |
| | – German National Institute of Sport Science) Grant Euro 39,791.00 |
| | (US \$ 51,974.90). Co-Investigator. |
| 2006 | UHH Travel Grant (\$2400) |
| 2007 | UHH Travel Grant (\$2400) |
| 2007 | Native Hawaiian Education Association Scholarship to attend 2007 |
| | National Indian Education Association Convention (\$300) |
| 2008 | UHH Travel Grant (\$2400) |
| 2010 | UHH Travel Grant (\$2400) |
| 2013 | UHH Travel Grant (\$2200) |
| 2015 | UHH Travel Grant (\$2200) |
| 2018 | "Longitudinal Impact of Indigenized Pre-Allied Health Professional |
| | Youth Summer Camp" – Kamehameha Research Grant |
| 0040 | (US\$ 49,000.00). Co-Investigator. Not awarded. |
| 2019 | Truth, Racial Healing, and Transformation Campus Center Grant – |
| | Association of American Colleges and Universities (US\$ 20,000.00). |

Honors/Awards

Not awarded.

2001 "Tackling Inequalities in Health" of the European Network of Health Promotion Agencies (ENHPA). Project "Gesundheitsfoerderung fuer Auszubildende" (Health Promotion for Trainees) elected as one of 5 "best-practice models" in Germany.

- 2007 Nominated, Taniguchi Excellence and Innovation Award
- 2008 Macpac award (a Macbook, an iPod, Office 2004 for Mac, and Prodcast software) Office of Technology and Distance Learning and the College of Continuing Education at UHH
- 2013 University of Hawai'i at Hilo Applied Learning Experiences Excellence in Teaching Award
- 2018-2019 American Kinesiology Association Jerry R. Thomas Distinguished Leadership Award for Undergraduate Degree Granting Departments
- 2018-2019 Nominated, American Kinesiology Association Inclusive Excellence Award
- 2019 Open Education Innovation Award, UH Hilo (\$250)
- 2019-2020 American Kinesiology Association Inclusive Excellence Award

Recognitions

| 2006 | Senior Appreciation at National Student – Athlete Day, Department of Intercollegiate Athletics at UHH in Conjunction with the National |
|------|---|
| | Consortium of Academics and Sports |
| 2006 | UHH Chancellor Recognition – Special Tribute: E ola ka 'olelo Hawai'i |
| 2009 | Senior Appreciation at National Student – Athlete Day, Department of |
| | Intercollegiate Athletics at UHH in Conjunction with the National |
| | Consortium of Academics and Sports |
| 2009 | Certificate of Appreciation – National Charter School Week 2009, Kanu |
| | O Ka 'Āina NCPCS – for outstanding support and lasting contributions |
| | to Kanu O Ka 'Aina New Century Public Charter School and Hawai'i's |
| | charter school movement. Awarded: May 8, 2009 |
| 2014 | Haʻakūmalae Certificate of Engagement – Wahi Pana O Hilo, Hawaiʻi |
| | Community College & University of Hawai'i at Hilo, September 20, 2014 |

Journal Reviewer

| 2004, 05, 06, 07, 08, 12 | Reviewer, Journal of Applied Sport Psychology |
|--------------------------|---|
| 2005, 06, 07, 08, 10, 20 | Reviewer, The Sport Psychologist |
| 2006 | Reviewer, Diabetic Medicine Journal |
| 2006 | Reviewer, Zeitschrift fuer Sportspychologie |
| 2006, 11 | Reviewer, Journal of the American Board of Sport |
| | <u>Psychology</u> |
| 2008, 09, 10, 11 | Reviewer, <u>Athletic Insight</u> – The Online Journal of Sport |
| | Psychology |
| 2016, 17, 17 | Reviewer, <u>Journal of Sports Sciences</u> |
| 2017 | Reviewer, Brazilian Journal of Sport Psychology & Human |
| | <u>Development</u> |
| 2017, 17 | Reviewer, <u>European Journal for Sport & Society</u> |
| 2018, 19 | Reviewer, Journal of Sport & Exercise Psychology |
| | |

Book Reviewer

| 2007 | Reviewer, Brooks-Cole, Motor Learning: From Theory to Practice |
|------|--|
| 2006 | Reviewer, Psychology Press, Advanced Sport Psychology |
| 2012 | Book Reviewer, <u>Pearson</u> , Health – Making Choices for Life |

Grant Agency Reviewer

| 2018 | Scholarship Program: Research Stays for University Academics and Scientists, German Academic Exchange Service (DAAD), New York |
|------|---|
| 2017 | Scholarship Program: Research Stays for University Academics and Scientists, German Academic Exchange Service (DAAD), New York (2x) |
| 2016 | Scholarship Program: Short Term Research Grant, German Academic Exchange Service (DAAD), New York |

Editorial Board

| 2008 – present | Athletic Insight – The Online Journal of Sport Psychology |
|----------------|---|
| 2006 - 2008 | Associate Editor, Journal of the American Board of Sport |
| | Psychology |
| 2006 – present | Refeld (Revista Brasileira de Educação Física, Esporte, Lazer e |
| | Dança) – The Brazilian Journal of Physical Education, Sport, |
| | Leisure, and Dance |

Associations

| 2005, 06 | ISSP – International Society of Sport Psychology |
|----------------|--|
| 2006, 07 | IAAP – International Association of Applied Psychology |
| 2007 | NHEA – Native Hawaiian Education Association |
| 2016 - present | AKA – American Kinesiology Association |

License/ Certifications

| 1999- 2004 | Fitness and Health Education Instructor |
|------------|--|
| 1999- 2001 | Instructor and Scientific Consultant for the German Inline Speed |
| | Skating Association (DRIV) |
| 1997- 2004 | Inline Skating Instructor |
| 1996- 2006 | Scientific Consultant for the German Roller and Figure Skating |
| | Association (DRIV and DEU) |
| 1995- 2006 | Instructor of the German Roller and Figure Skating Association |
| 1995- 2004 | Skiing and Snowboarding Instructor (DSLV) |
| 1989- 2004 | Roller Skating Instructor (DRIV) |
| | |

Additional Employments

| 12/04- 2005 | Sport Psychologist of one male Figure Skater (National |
|-------------|---|
| | Champion and Talent Squad Member "Team Olympia 2006") |
| 08/03- 2006 | Scientific Consultant and Supervisor of the National coaches and |
| | instructors for the German Roller, Inline and Precision Skating |
| | Federation (DRIV) in Physical Education Pedagogy |
| 2002-2006 | Sport Psychologist of one female Artistic Roller Skater (National |
| | Champion, Runner up at World Championships 2002 and World |
| | Champion 2003) |
| 2001-2006 | Sport Psychologist of the German National Roller-Skating Team |
| 1999- 2006 | Sport Psychologist of one male Artistic Roller Skater (National |
| | Champion, European Champion and World Champion 2002) |
| 1999- 2001 | Sport Psychologist of the German National Inline Speed Skating |
| | Team |
| 1999- 2006 | Scientific Consultant and Supervisor of the National coaches and |
| | instructors for the German Roller, Inline and Precision Skating |
| | Federation (DRIV) in Exercise and Sport Psychology |
| | |

Financial Performance Review

September 2022

Augustine Lopez Chief Financial Officer



Salinas Valley Memorial Healthcare System Page 34 of 56

Consolidated Financial Summary

For the Month of September 2022 – No Normalizing Items

| For the Month of September 2022 | | | | | | | | |
|---------------------------------|----------|--|--|---|--|--|--|--|
| | | | | | Variance fa | av (unfav) | | |
| | Actual | | Budget | | \$VAR | %VAR | | |
| \$ | 63.0 | \$ | 56.3 | \$ | 6.7 | 11.9% | | |
| \$ | 58.2 | \$ | 55.5 | \$ | (2.7) | -4.9% | | |
| \$ | 4.8 | \$ | 0.8 | \$ | 4.0 | 500.0% | | |
| | 7.6% | | 1.4% | | 6.2% | 442.86% | | |
| \$ | (2.2) | \$ | 1.0 | \$ | (3.2) | -320.0% | | |
| \$ | 2.6 | \$ | 1.8 | \$ | 0.8 | 44.4% | | |
| | 4.1% | | 3.1% | | 1.0% | 32.3% | | |
| | \$ \$ | Actual \$ 63.0 \$ 58.2 \$ 4.8 7.6% \$ (2.2) \$ 2.6 | Actual \$ 63.0 \$ \$ 58.2 \$ \$ 58.2 \$ \$ 4.8 \$ 7.6% \$ \$ \$ (2.2) \$ \$ 2.6 \$ | Actual Budget \$ 63.0 \$ 56.3 \$ 58.2 \$ 55.5 \$ 4.8 \$ 0.8 7.6% 1.4% \$ (2.2) \$ 1.0 \$ 2.6 \$ 1.8 | Actual Budget \$ 63.0 \$ 56.3 \$ \$ 58.2 \$ 55.5 \$ \$ 58.2 \$ 55.5 \$ \$ 4.8 \$ 0.8 \$ 7.6% 1.4% \$ \$ \$ \$ (2.2) \$ 1.0 \$ \$ 2.6 \$ 1.8 \$ | Actual Budget Variance fa \$ 63.0 \$ 56.3 \$ VAR \$ 63.0 \$ 56.3 \$ 6.7 \$ 58.2 \$ 55.5 \$ (2.7) \$ 4.8 \$ 0.8 \$ 4.0 7.6% 1.4% 6.2% \$ (2.2) \$ 1.0 \$ (3.2) \$ 2.6 \$ 1.8 \$ 0.8 | | |

Favorable performance was driven by:

We received a \$4 million one time payment from our Managed Medicaid Health plan as result of our recent contract negotiation. Excluding this payment, our income from operations would have met budget due to the following:

- A strong revenue month both predominantly in outpatient services
- Total gross revenues were over budget by \$20 million (10%), though there was an overall decline in patient acuity.
- Total admissions were 133 admits (16%) above budget
- The average daily census was 7% above budget at 123
- Total net patient revenues were \$6.7 million (12%) above budget driven by:
 - OP infusion cases were at 1,072, the highest level in the last 2 years
 - IP and OP surgical cases were above budget by 22% and 10%, respectively
 - Overall the payor mix was unfavorable driven by much higher governmental buisness
 - Increased patient volume and staffing challenges continue to require higher than expected contract labor and overtime utilization.
- Overall Labor Productivity was favorable by 8% (42 FTEs) due staffing efficiencies and unfilled budgeted positions .

Non Operating Income was lower than expected due market volatility requiring mark to market adjustments in our fixed income portfolio.



Consolidated Financial Summary Year-to-Date September 2022 – No Normalizing Items

| | _ | | | | | | | | | |
|-------------------------|----|-----------------------|----|--------|----------------------|-------|--------|--|--|--|
| \$ in Millions | | FY 2022 YTD September | | | | | | | | |
| | | | | | Variance fav (unfav) | | | | | |
| | | Actual | | Budget | | \$VAR | %VAR | | | |
| Operating Revenue | \$ | 178.9 | \$ | 171.2 | \$ | 7.7 | 4.5% | | | |
| Operating Expense | \$ | 171.4 | \$ | 167.7 | \$ | (3.7) | -2.2% | | | |
| Income from Operations* | \$ | 7.5 | \$ | 3.5 | \$ | 4.0 | 114.3% | | | |
| Operating Margin % | | 4.2% | | 2.1% | | 2.1% | 100.0% | | | |
| Non Operating Income** | \$ | 0.1 | \$ | 2.9 | \$ | (2.8) | -96.6% | | | |
| Net Income | \$ | 7.6 | \$ | 6.4 | \$ | 1.2 | 18.8% | | | |
| Net Income Margin % | | 4.3% | | 3.8% | | 0.5% | 13.2% | | | |
| | | | | | | | | | | |



SVMH Financial Highlights September 2022

Gross Revenues were Favorable

- Gross Revenues were 10 % *favorable* to budget
- IP Gross Revenues were 3% *favorable* to budget
- ED Gross Revenues were 13% *favorable* to budget
- **OP Gross Revenues** were 20% <u>*favorable*</u> to budget in the following areas:
 - Infusion Therapy
 - Radiology
 - Surgery
 - Cardiology

- Commercial: 6% <u>above</u> budget
- Medicaid: 21% <u>above</u> budget
- Medicare: 8% <u>below</u> budget

Payor Mix – <u>unfavorable</u> to budget Total Normalized Net Patient Revenues were \$54.1M, which was <u>Favorable</u> to budget by \$7.3M or 15.5%



Financial Summary – September 2022



- Average daily census was at 123, 7% above budget of 115
- 2) Total admissions were 16% (133 admits) above budget

ER admissions were 16% above budget (98 admits)
3) ER Outpatient visits were above budget by 20% at 4,718

4) Inpatient Surgeries were 21% (29 cases) above budget at 1655) Higher than expected Outpatient business:

 Predominantly due to higher than budgeted volumes in Infusion Therapy, Surgery, Radiology, Cardiology and Cath Lab

6) Outpatient Surgeries were 11% (25 cases) above budget at 256

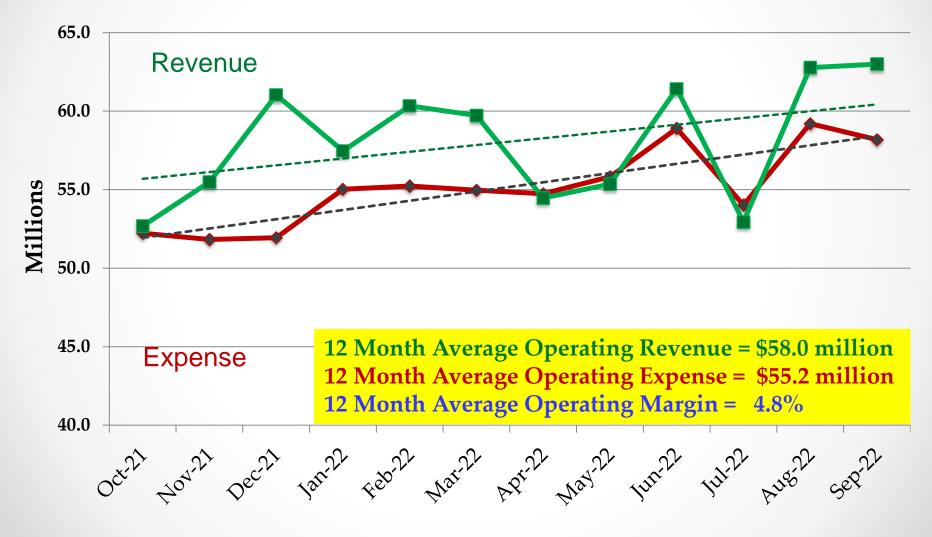
- 7) Covid cases decreased to 13 cases, a decrease of 73% over prior month
- 8) OP Observation cases were below budget by 11% at 146

9) Medicare Traditional ALOS CMI adjusted was 1% favorable at 2.31 days with a Case Mix Index of 1.7

10) Deliveries were 10% (13 deliveries) below budget at 121



SVMHS Operating Revenues & Expenses (Normalized) Rolling 12 Months: October 21 to September 22



SVMHS Key Financial Indicators

| | | 4 | | | | |
|--------|-------------------------------------|--|---|--|---|---|
| YTD | SVMHS | S٤ | S&P A+ Rated | | YTD | |
| Sep-22 | Target | +/- | Hospitals | +/- | Sep-21 | +/- |
| 4.2% | 5.0% | | 4.7% | | 7.6% | |
| 4.3% | 6.0% | | 8.7% | | 11.8% | |
| 8.1% | 7.4% | | 14.6% | | 13.4% | |
| 338 | 305 | | 387 | | 372 | |
| 53 | 45 | | _ | | 43 | |
| 49 | 45 | | 52 | | 49 | |
| 13.0% | 14.0% | | _ | | 12.7% | |
| 54.0% | 53.0% | | 55.5% | | 53.0% | |
| 6,291 | 4,992 | | - | | 6,369 | |
| | Sep-224.2%4.3%8.1%338534913.0%54.0% | Sep-22Target4.2%5.0%4.3%6.0%8.1%7.4%338305534513.0%14.0%54.0%53.0% | Sep-22 Target +/- 4.2% 5.0% (4.3% 6.0% (8.1% 7.4% (338 305 (53 4.5% (13.0% 14.0% (54.0% 53.0% (| Sep-22Target+/Hospitals4.2%5.0%4.7%4.3%6.0%8.7%8.1%7.4%14.6%338305387534538749455213.0%14.0%-54.0%53.0%55.5% | Sep-22Target $+/$ Hospitals $+/$ 4.2% 5.0% 4.7% 4.7% 4.3% 6.0% 8.7% 4.7% 8.1% 7.4% 14.6% 4.7% 338 305 387 4.7% 53 455 -1 4.7% 13.0% 14.0% -1 4.7% 54.0% 53.0% 55.5% 4.7% | Sep-22Target+/-Hospitals+/-Sep-21 4.2% 5.0% 4.7% 4.7% 7.6% 4.3% 6.0% 8.7% 1 11.8% 8.1% 7.4% 14.6% 1 13.4% 338 305 1 387 1 372 53 455 1 14.6% 1 14.7% 13.0% 14.0% 52 1 12.7% 54.0% 53.0% 1 55.5% 1 53.0% |

*These metrics have been adjusted for normalizing items

**Metric based on Operating Income (consistent with industry standard)

***Metric based on 90 days average net revenue (consistent with industry standard)

Days of Cash and Accounts Payable metrics have been adjusted to exclude accelerated insurance payments (COVID-19 assistance)

Salinas Valley Memorial Healthcare System

QUESTIONS / COMMENTS



SALINAS VALLEY MEMORIAL HOSPITAL STATEMENTS OF REVENUE AND EXPENSES - BUDGET VS. ACTUAL September 30, 2022

| | | Month of | f September, | | Thre | | | |
|-----------------------------------|---------------------------|-------------|--------------|-----------|----------------|--------------|-------------|----------|
| | Actual | Budget | Variance | % Var | Actual | Budget | Variance | % Var |
| Operating revenue: | | | | | | | | |
| Gross billed charges | \$ 223.337.796 \$ | 202.877.354 | 20.460.442 | 10.09% \$ | 668.433.199 \$ | 622.150.300 | 46.282.899 | 7.44% |
| Dedutions from revenue | 169,203,073 | 156,001,206 | 13,201,867 | 8.46% | 516,092,437 | 478,642,749 | 37,449,688 | 7.82% |
| Net patient revenue | 54,134,723 | 46,876,148 | 7,258,575 | 15.48% | 152,340,762 | 143,507,550 | 8,833,212 | 6.16% |
| Other operating revenue | 550,444 | 1,374,687 | (824,243) | -59.96% | 2,123,543 | 4,124,060 | (2,000,517) | -48.51% |
| Total operating revenue | 54,685,167 | 48,250,834 | 6,434,333 | 13.34% | 154,464,305 | 147,631,610 | 6,832,695 | 4.63% |
| | | | | | | | | |
| Operating expenses: | | | | | | | | |
| Salaries and wages | 17,421,381 | 15,789,058 | 1,632,323 | 10.34% | 53,059,981 | 48,303,831 | 4,756,150 | 9.85% |
| Compensated absences | 2,519,565 | 3,033,107 | (513,542) | -16.93% | 7,959,046 | 9,235,134 | (1,276,088) | -13.82% |
| Employee benefits | 7,358,322 | 7,137,006 | 221,316 | 3.10% | 22,163,547 | 22,162,144 | 1,403 | 0.01% |
| Supplies, food, and linen | 7,497,972 | 6,213,598 | 1,284,374 | 20.67% | 20,470,893 | 19,049,389 | 1,421,504 | 7.46% |
| Purchased department functions | 4,356,683 | 3,490,994 | 865,689 | 24.80% | 11,572,083 | 10,473,025 | 1,099,058 | 10.49% |
| Medical fees | 2,049,972 | 2,026,754 | 23,218 | 1.15% | 5,420,274 | 6,080,263 | (659,989) | -10.85% |
| Other fees | 2,527,182 | 2,094,220 | 432,962 | 20.67% | 7,166,910 | 6,513,788 | 653,122 | 10.03% |
| Depreciation | 1,651,869 | 1,892,338 | (240,469) | -12.71% | 5,683,598 | 5,699,997 | (16,399) | -0.29% |
| All other expense | 1,578,270 | 1,732,165 | (153,895) | -8.88% | 4,925,187 | 5,266,487 | (341,300) | -6.48% |
| Total operating expenses | 46,961,216 | 43,409,241 | 3,551,975 | 8.18% | 138,421,519 | 132,784,058 | 5,637,461 | 4.25% |
| Income from operations | 7,723,951 | 4,841,593 | 2,882,358 | 59.53% | 16,042,786 | 14,847,552 | 1,195,234 | 8.05% |
| Non-operating income: | | | | | | | | |
| Donations | 169,553 | 166,667 | 2,886 | 1.73% | 2,301,378 | 500,000 | 1,801,378 | 360.28% |
| Property taxes | 333,333 | 333,333 | (0) | 0.00% | 1,000,000 | 1,000,000 | 0 | 0.00% |
| Investment income | (3,134,114) | 129,915 | (3,264,029) | -2512.43% | (3,374,640) | 389,746 | (3,764,386) | -965.86% |
| Income from subsidiaries | (2,769,692) | (3,768,251) | 998,559 | -26.50% | (7,982,089) | (10,420,682) | 2,438,593 | -23.40% |
| Total non-operating income | (5,400,920) | (3,138,335) | (2,262,584) | 72.10% | (8,055,351) | (8,530,936) | 475,585 | -5.57% |
| Operating and non-operating incom | ne \$ <u>2,323,031</u> \$ | 1,703,258 | 619,773 | 36.39% \$ | 7,987,435_\$ | 6,316,617 | 1,670,819 | 26.45% |

SALINAS VALLEY MEMORIAL HOSPITAL SCHEDULES OF NET PATIENT REVENUE September 30, 2022

| | | Month of Sep current year | | | |
|---------------------------------------|-----|------------------------------|----------------|-----------------|----------------------|
| | _ | ourione you | prior year | current year | prior year |
| Patient days: | | | | | |
| By payer: | | | | | |
| Medicare | | 1,762 | 1,553 | 5,658 | 4,695 |
| Medi-Cal | | 1,146 | 964 | 3,271 | 2,928 |
| Commercial insurance | | 704 | 749 | 2,252 | 2,191 |
| Other patient | | 76 | 71 | 295 | 344 |
| Total patient days | = | 3,688 | 3,337 | 11,476 | 10,158 |
| _ | | | | | |
| Gross revenue: | | | | | 000 7 00 00 i |
| Medicare | \$ | 96,219,936 \$ | 86,871,071 \$ | , , , | 268,703,634 |
| Medi-Cal | | 67,211,441 | 57,526,189 | 190,759,092 | 171,807,998 |
| Commercial insurance | | 52,928,243 | 50,189,204 | 156,753,414 | 149,083,669 |
| Other patient | - | 6,978,176 | 7,129,690 | 23,629,799 | 25,025,799 |
| Gross revenue | _ | 223,337,796 | 201,716,153 | 668,433,199 | 614,621,101 |
| Deductions from revenue: | | | | | |
| Administrative adjustment | | 107,512 | 483,877 | 610,292 | 978,289 |
| Charity care | | 535,361 | 1,012,772 | 2,253,469 | 3,690,676 |
| Contractual adjustments: | | | | | |
| Medicare outpatient | | 30,181,299 | 28,727,528 | 91,759,869 | 85,379,289 |
| Medicare inpatient | | 35,407,331 | 37,096,830 | 125,700,425 | 110,214,968 |
| Medi-Cal traditional outpatient | | 3,220,276 | 2,559,562 | 9,948,427 | 7,468,468 |
| Medi-Cal traditional inpatient | | 4,195,198 | 5,239,091 | 13,182,718 | 17,042,211 |
| Medi-Cal managed care outpatient | | 27,313,755 | 21,787,415 | 75,497,264 | 67,909,539 |
| Medi-Cal managed care inpatient | | 25,823,325 | 20,196,240 | 71,310,003 | 62,124,937 |
| Commercial insurance outpatient | | 18,201,106 | 18,125,359 | 53,320,836 | 50,910,833 |
| Commercial insurance inpatient | | 20,268,730 | 16,266,947 | 58,712,860 | 50,902,363 |
| Uncollectible accounts expense | | , , | | , , | |
| | | 4,021,602 | 3,745,228 | 11,922,369 | 11,514,735 |
| Other payors | _ | (72,422) | 38,442 | 1,873,905 | 2,001,084 |
| Deductions from revenue | - | 169,203,073 | 155,279,292 | 516,092,437 | 470,137,393 |
| Net patient revenue | \$_ | 54,134,723 \$ | 46,436,862 \$ | 5152,340,762_\$ | 144,483,708 |
| | | | | | |
| Gross billed charges by patient type: | | | | | |
| Inpatient | \$ | 112,650,472 \$ | 103,333,462 \$ | | 319,805,534 |
| Outpatient | | 81,402,029 | 69,968,237 | 235,084,367 | 211,266,196 |
| Emergency room | _ | 29,285,293 | 28,414,454 | 84,647,896 | 83,549,370 |
| | | | | | |

SALINAS VALLEY MEMORIAL HOSPITAL STATEMENTS OF REVENUE AND EXPENSES September 30, 2022

| | | Month of September, T | | Three months ended September 30, | | | |
|---|-----|-----------------------|-------------|----------------------------------|----------------|-------------|--|
| | _ | current year | prior year | _ | current year | prior year | |
| | | | | | | | |
| Operating revenue: Net patient revenue | \$ | 54,134,723 \$ | 46,436,862 | ¢ | 152,340,762 \$ | 144,483,708 | |
| Other operating revenue | φ | 550,444 | 1,205,071 | φ | 2,123,543 | 3,363,575 | |
| Total operating revenue | - | 54,685,167 | 47,641,933 | - | 154,464,305 | 147,847,283 | |
| Total operating foreitae | - | 01,000,101 | 11,011,000 | - | | 111,011,200 | |
| Operating expenses: | | | | | | | |
| Salaries and wages | | 17,421,381 | 15,631,010 | | 53,059,981 | 46,891,772 | |
| Compensated absences | | 2,519,565 | 2,539,271 | | 7,959,046 | 7,626,195 | |
| Employee benefits | | 7,358,322 | 7,225,821 | | 22,163,547 | 22,522,425 | |
| Supplies, food, and linen | | 7,497,972 | 6,428,334 | | 20,470,893 | 18,432,733 | |
| Purchased department functions | | 4,356,683 | 3,343,930 | | 11,572,083 | 9,605,691 | |
| Medical fees | | 2,049,972 | 1,752,026 | | 5,420,274 | 5,806,657 | |
| Other fees | | 2,527,182 | 1,157,831 | | 7,166,910 | 3,506,671 | |
| Depreciation | | 1,651,869 | 1,732,670 | | 5,683,598 | 5,300,772 | |
| All other expense | | 1,578,270 | 1,528,399 | | 4,925,187 | 4,615,117 | |
| Total operating expenses | - | 46,961,216 | 41,339,292 | - | 138,421,519 | 124,308,033 | |
| Income from operations | _ | 7,723,951 | 6,302,641 | | 16,042,786 | 23,539,250 | |
| | - | , ,,,,, | -,,- | - | -,- , | | |
| Non-operating income: | | | | | | | |
| Donations | | 169,553 | 166,667 | | 2,301,378 | 500,000 | |
| Property taxes | | 333,333 | 333,333 | | 1,000,000 | 1,000,000 | |
| Investment income | | (3,134,114) | (1,113,460) | | (3,374,640) | (761,168) | |
| Taxes and licenses | | 0 | 0 | | 0 | 0 | |
| Income from subsidiaries | _ | (2,769,692) | (1,848,452) | _ | (7,982,089) | (6,913,571) | |
| Total non-operating income | _ | (5,400,920) | (2,461,912) | _ | (8,055,351) | (6,174,739) | |
| Operating and non-operating income | | 2,323,032 | 3,840,729 | | 7,987,436 | 17,364,511 | |
| Net assets to begin | _ | 865,509,406 | 823,878,342 | - | 859,845,002 | 810,354,560 | |
| Net assets to end | \$_ | 867,832,438 \$ | 827,719,071 | \$_ | 867,832,438 \$ | 827,719,071 | |
| Net income excluding non-recurring items | \$ | 2,323,032 \$ | 3,358,951 | \$ | 7,987,436 \$ | 16,882,733 | |
| Non-recurring income (expense) from cost report settlements and re-openings and other non-recurring items | _ | 0 | 481,778 | _ | 0 | 481,778 | |
| Operating and non-operating income | \$ | 2,323,032 \$ | 3,840,729 | \$ | 7,987,436 \$ | 17,364,511 | |
| · - · · · | - | ` _ | | - | | | |

SALINAS VALLEY MEMORIAL HOSPITAL SCHEDULES OF INVESTMENT INCOME September 30, 2022

| | | Month of September, | | Three months ended Se | eptember 30, | |
|---|----------|---------------------|--------------------|-----------------------|--------------------|--|
| | _ | current year | prior year | current year | prior year | |
| | | | | | | |
| Detail of other operating income: | ^ | 444 400 \$ | 404.000 \$ | 070 440 \$ | 400.005 | |
| Dietary revenue | \$ | 111,488 \$ | 131,930 \$ | 373,419 \$ | 400,005 | |
| Discounts and scrap sale | | 824 | 9,926 | 274,499 | 282,403 | |
| Sale of products and services Clinical trial fees | | 17,596 0 | 301,593 13,902 | 97,167 0 | 367,279 20,878 | |
| Stimulus Funds | | 0 | 13,902 | 0 | 20,070 | |
| Rental income | | 173,485 | 162,287 | 523,336 | 482,900 | |
| Other | _ | 247,051 | 585,433 | 855,122 | 1,810,110 | |
| Total | \$ | 550,444 \$ | 1,205,071 \$ | 2,123,543 \$ | 3,363,575 | |
| | | | | | | |
| Detail of investment income: | | | | | | |
| Bank and payor interest | \$ | 662,142 \$ | 83,555 \$ | 1,179,962 \$ | 288,497 | |
| Income from investments | | (3,791,540) | (1,157,911) | (4,549,887) | (1,075,291) | |
| Gain or loss on property and equipment | _ | (4,715) | (39,103) | (4,715) | 25,625 | |
| Total | \$ | (3,134,114) \$ | (1,113,460) \$ | (3,374,640) \$ | (761,168) | |
| | | | | | | |
| Detail of income from subsidiaries: Salinas Valley Medical Center: | | | | | | |
| Pulmonary Medicine Center | \$ | (88,756) \$ | (236,294) \$ | (496,170) \$ | (634,102) | |
| Neurological Clinic | Ψ | (155,202) | (60,225) | (231,778) | (153,947) | |
| Palliative Care Clinic | | (51,001) | (115,080) | (183,255) | (261,612) | |
| Surgery Clinic | | (90,825) | (126,421) | (381,241) | (323,871) | |
| Infectious Disease Clinic | | (31,748) | (35,349) | (86,592) | (77,275) | |
| Endocrinology Clinic | | (109,335) | (162,124) | (469,673) | (376,988) | |
| Early Discharge Clinic | | 0 | 0 | 0 | 0 | |
| Cardiology Clinic | | (354,671) | (436,319) | (1,104,945) | (1,212,929) | |
| OB/GYN Clinic | | (273,134) | (280,964) | (885,552) | (985,532) | |
| PrimeCare Medical Group | | (261,713) | (589,867) | (1,150,011) | (1,289,277) | |
| Oncology Clinic | | (251,289) | 18,195 | (754,547) | (749,999) | |
| Cardiac Surgery | | (349,700) | (154,577) | (787,400) | (490,435) | |
| Sleep Center | | 23,695 | (21,034) | (59,389) | (77,558) | |
| Rheumatology | | (69,476) | (63,727) | (185,698) | (151,517) | |
| Precision Ortho MDs Precision Ortho-MRI | | (391,338) 0 | (329,004) 0 | (835,554) 0 | (858,020) 0 | |
| Precision Ortho-PT | | 104,925 | (91,765) | (120,069) | (162,887) | |
| Vaccine Clinic | | (1,030) | 0 | (1,254) | (102,007) | |
| Dermatology | | 82,258 | (25,859) | (43,040) | (72,361) | |
| Hospitalists | | 02,200 | (20,000) | (10,010) | (12,001) | |
| Behavioral Health | | (716,454) | (93,405) | (72,336) | (219,127) | |
| Pediatric Diabetes | | (50,614) | (57,500) | (140,148) | (140,260) | |
| Neurosurgery | | (12,719) | (22,080) | (70,965) | (52,548) | |
| Multi-Specialty-RR | | 10,191 | 14,090 | 20,937 | 17,710 | |
| Radiology | | (94,632) | (354,198) | (413,748) | (904,826) | |
| Salinas Family Practice | | (63,707) | (56,680) | (237,411) | (268,912) | |
| Urology | | 47,502 | 0 | (174,126) | 0 | |
| Total SVMC | | (3,148,773) | (3,280,187) | (8,863,965) | (9,446,273) | |
| Doctors on Duty | | 64,212 | 1,501,560 | 289,319 | 1,305,473 | |
| Vantage Surgery Center | | 0 | 24,430 | 0 | 69,882 | |
| LPCH NICU JV | | 0 | 0 | 0 | 0 | |
| Central Coast Health Connect | | 0 | 0 | 0 | 0 | |
| Monterey Peninsula Surgery Center | | 211,934 | (267,495) | 401,453 | 861,709 | |
| Aspire/CHI/Coastal | | 0 | (13,536) 84,917 | (63,635) | (59,966) | |
| Apex 21st Century Oncology | | 64,627 (19,752) | 48,852 | 99,612 28,000 | 116,858 120,468 | |
| Monterey Bay Endoscopy Center | _ | 58,061 | 53,008 | 127,127 | 120,408 | |
| Total | \$ | (2,769,692) \$ | (1,848,452) \$ | (7,982,089) \$ | (6,913,571) | |

SALINAS VALLEY MEMORIAL HOSPITAL BALANCE SHEETS September 30, 2022

| | Current year | Prior year |
|---|-------------------------|-----------------|
| ASSETS | | |
| Current assets: | | |
| Cash and cash equivalents | S 284,067,791 \$ | 330,242,613 |
| Patient accounts receivable, net of estimated uncollectibles of \$31,257,588 | 84,941,326 | 77,169,477 |
| Supplies inventory at cost | 7,599,460 | 8,063,643 |
| Other current assets | 20,563,028 | 9,986,151 |
| Total current assets | 397,171,605 | 425,461,883 |
| Assets whose use is limited or restricted by board | 149,879,860 | 146,325,055 |
| Capital assets: | | |
| Land and construction in process | 39,324,547 | 35,488,799 |
| Other capital assets, net of depreciation | 198,755,719 | 206,976,129 |
| Total capital assets | 238,080,266 | 242,464,928 |
| Other assets: | | |
| Investment in Securities | 141,849,676 | 148,482,228 |
| Investment in SVMC | 12,605,206 | 14,852,109 |
| Investment in Aspire/CHI/Coastal | 1,679,677 | 3,641,741 |
| Investment in other affiliates | 22,941,120 | 22,403,354 |
| Net pension asset | 705,134 | 2,444,328 |
| Total other assets | 179,780,813 | 191,823,760 |
| Deferred pension outflows | 95,401,205 | 50,119,236 |
| \$ | 5 | 5 1,056,194,863 |
| LIABILITIES AND NET ASSETS | | |
| Current liabilities: | | |
| Accounts payable and accrued expenses | 61,687,786 \$ | 56,327,207 |
| Due to third party payers | 23,067,473 | 56,596,240 |
| Current portion of self-insurance liability | 17,540,186 | 17,410,712 |
| Total current liabilities | 102,295,445 | 130,334,159 |
| Long term portion of workers comp liability | 14,058,922 | 14,556,513 |
| Total liabilities | 116,354,367 | 144,890,672 |
| Pension liability | 76,126,944 | 83,585,120 |
| Net assets: | | |
| Invested in capital assets, net of related debt | 238,080,266 | 242,464,928 |
| Unrestricted | 629,752,172 | 585,254,143 |
| Total net assets | 867,832,438 | 827,719,071 |
| 3 | <u>1,060,313,749</u> \$ | 51,056,194,863 |
| | | |

SALINAS VALLEY MEMORIAL HOSPITAL SUMMARY INCOME STATEMENT September 30, 2022

| | | Month of September, | | Three months ended | d September 30, |
|---------------------------------------|----|---------------------|---------------|--------------------|-----------------|
| | | current year | prior year | current year | prior year |
| Operating revenue: | | | | | |
| Net patient revenue | \$ | 54,134,723 \$ | 46,436,862 \$ | 5 152,340,762 \$ | 144,483,708 |
| Other operating revenue | · | 550,444 | 1,205,071 | 2,123,543 | 3,363,575 |
| Total operating revenue | _ | 54,685,167 | 47,641,933 | 154,464,305 | 147,847,283 |
| Total operating expenses | | 46,961,216 | 41,339,292 | 138,421,519 | 124,308,033 |
| Total non-operating income | _ | (5,400,920) | (2,461,912) | (8,055,351) | (6,174,739) |
| Operating and non-operating income | \$ | 2,323,032 \$ | 3,840,729_\$ | 57,987,436_\$ | 17,364,511 |

SALINAS VALLEY MEMORIAL HOSPITAL BALANCE SHEETS September 30, 2022

| | Current year | | Prior year |
|---|-----------------|---|---|
| ASSETS: | | | |
| Current assets Assets whose use is limited or restricted by board Capital assets Other assets Deferred pension outflows | \$ | 397,171,605 149,879,860 238,080,266 179,780,813 95,401,205 1,060,313,749 | 425,461,883 146,325,055 242,464,928 191,823,760 50,119,236 1,056,194,863 |
| LIABILITIES AND EQUITY: | | | |
| Current liabilities Long term liabilities Net assets | - | 102,295,445 14,058,922 76,126,944 867,832,438 1,060,313,749 | \$ 130,334,159 14,556,513 83,585,120 827,719,071 1,056,194,863 |

| | Month of Sep | | Three mon | | |
|---------------------------------|--------------|-------|-----------|---------|----------|
| | 2021 | 2022 | 2020-21 | 2021-22 | Variance |
| | | | | | |
| NEWBORN STATISTICS | | | | | |
| Medi-Cal Admissions | 49 | 40 | 140 | 114 | (26 |
| Other Admissions | 106 | 84 | 293 | 266 | (27 |
| Total Admissions | 155 | 124 | 433 | 380 | (53 |
| Medi-Cal Patient Days | 68 | 63 | 206 | 181 | (25 |
| Other Patient Days | 165 | 136 | 486 | 18 | (468 |
| Total Patient Days of Care | 233 | 199 | 692 | 199 | (493 |
| Average Daily Census | 7.8 | 6.6 | 7.5 | 2.2 | (5.4 |
| Medi-Cal Average Days | 1.4 | 1.8 | 1.5 | 1.7 | 0.2 |
| Other Average Days | 1.4 | 1.7 | 1.7 | 0.1 | (1.6 |
| Total Average Days Stay | 1.6 | 1.7 | 1.6 | 0.5 | (1.1 |
| ADULTS & PEDIATRICS | | | | | |
| Medicare Admissions | 286 | 356 | 916 | 1,157 | 241 |
| Medi-Cal Admissions | 274 | 291 | 728 | 824 | 96 |
| Other Admissions | 408 | 311 | 901 | 949 | 48 |
| Total Admissions | 968 | 958 | 2,545 | 2,930 | 385 |
| Medicare Patient Days | 1,356 | 1,387 | 4,021 | 4,637 | 616 |
| Medi-Cal Patient Days | 980 | 1,183 | 3,036 | 3,401 | 365 |
| Other Patient Days | 907 | 1,747 | 2,842 | (3,721) | (6,563 |
| Total Patient Days of Care | 3,243 | 4,317 | 9,899 | 4,317 | (5,582 |
| Average Daily Census | 108.1 | 143.9 | 107.6 | 46.9 | (60.7 |
| Medicare Average Length of Stay | 4.7 | 3.9 | 4.2 | 4.0 | (0.2 |
| Medi-Cal AverageLength of Stay | 3.3 | 3.6 | 3.2 | 3.5 | 0.3 |
| Other Average Length of Stay | 2.3 | 4.6 | 2.5 | -3.2 | (5.6 |
| Total Average Length of Stay | 3.3 | 4.0 | 3.3 | 1.3 | (1.9 |
| Deaths | 28 | 22 | 79 | 64 | (15 |
| Total Patient Days | 3,476 | 4,516 | 10,591 | 4,516 | (6,075 |
| Medi-Cal Administrative Days | 28 | 4 | 74 | 27 | (47 |
| Medicare SNF Days | 0 | 0 | 0 | 0 | 0 |
| Over-Utilization Days | 0 | 0 | 0 | 0 | 0 |
| Total Non-Acute Days | 28 | 4 | 74 | 27 | (47 |
| Percent Non-Acute | 0.81% | 0.09% | 0.70% | 0.60% | -0.10% |


| | Month of Sep | | Three mont | | |
|------------------------------------|--------------|---------|------------|---------|----------|
| | 2021 | 2022 | 2020-21 | 2021-22 | Variance |
| | | | | | |
| PATIENT DAYS BY LOCATION | | | | | |
| Level I | 274 | 463 | 752 | 463 | (289) |
| Heart Center | 323 | 431 | 961 | 431 | (530) |
| Monitored Beds | 755 | 642 | 2,387 | 642 | (1,745) |
| Single Room Maternity/Obstetrics | 407 | 347 | 1,109 | 347 | (762) |
| Med/Surg - Cardiovascular | 462 | 990 | 1,777 | 990 | (787) |
| Med/Surg - Oncology | 259 | 226 | 816 | 226 | (590) |
| Med/Surg - Rehab | 388 | 633 | 1,223 | 633 | (590) |
| Pediatrics | 69 | 153 | 276 | 153 | (123) |
| | | | | | |
| Nurson | 233 | 199 | 692 | 199 | (402) |
| Nursery Neonatal Intensive Care | 233 94 | 199 | | | (493) |
| Neonatal Intensive Care | 94 | 0 | 253 | 0 | (253) |
| PERCENTAGE OF OCCUPANCY | | | | | |
| Level I | 70.26% | 118.72% | 62.88% | 116.14% | |
| Heart Center | 71.78% | 95.78% | 69.64% | 93.70% | |
| Monitored Beds | 93.21% | 79.26% | 96.10% | 77.54% | |
| Single Room Maternity/Obstetrics | 36.67% | 31.26% | 32.58% | 30.58% | |
| Med/Surg - Cardiovascular | 34.22% | 73.33% | 42.92% | 71.74% | |
| Med/Surg - Oncology | 66.41% | 57.95% | 68.23% | 56.69% | |
| Med/Surg - Rehab | 49.74% | 81.15% | 51.13% | 79.39% | |
| Med/Surg - Observation Care Unit | 0.00% | 84.71% | 0.00% | 82.86% | |
| Pediatrics | 12.78% | 28.33% | 16.67% | 27.72% | |
| Nursery | 47.07% | 40.20% | 22.79% | 19.66% | |
| Neonatal Intensive Care | 28.48% | 0.00% | 25.00% | 0.00% | |

| | Month o | Month of Sep | | ths to date | |
|---------------------------------|---------|--------------|---------|-------------|----------|
| | 2021 | 2022 | 2020-21 | 2021-22 | Variance |
| | | | | | |
| DELIVERY ROOM | | | | | |
| Total deliveries | 152 | 108 | 426 | 362 | (64) |
| C-Section deliveries | 49 | 31 | 134 | 102 | (32) |
| Percent of C-section deliveries | 32.24% | 28.70% | 31.46% | 28.18% | -3.28% |
| | 02.2470 | 20.1070 | 01.4070 | 20.1070 | 0.2070 |
| OPERATING ROOM | | | | | |
| In-Patient Operating Minutes | 16,545 | 18,595 | 60,973 | 55,887 | (5,086) |
| Out-Patient Operating Minutes | 24,649 | 29,255 | 74,597 | 78,279 | 3,682 |
| Total | 41,194 | 47,850 | 135,570 | 134,166 | (1,404) |
| Open Heart Surgeries | 10 | 16 | 37 | 38 | 1 |
| In-Patient Cases | 121 | 126 | 419 | 403 | (16) |
| Out-Patient Cases | 243 | 295 | 742 | 818 | 76 |
| | | | | | |
| EMERGENCY ROOM | | | | | |
| Immediate Life Saving | 36 | 20 | 126 | 80 | (46) |
| High Risk | 411 | 545 | 1,293 | 1,605 | 312 |
| More Than One Resource | 2,602 | 3,019 | 7,874 | 8,891 | 1,017 |
| One Resource | 1,897 | 2,020 | 5,262 | 5,944 | 682 |
| No Resources | 97 | 96 | 325 | 278 | (47) |
| Total | 5,043 | 5,700 | 14,880 | 16,798 | 1,918 |
| | | | | | |

| | Month of Sep | | Three mont | | | |
|---|--------------|-------------------------|-------------------|---------|------------|--|
| | 2021 | 2022 | 2020-21 | 2021-22 | Variance | |
| | | | | | | |
| CENTRAL SUPPLY | | | | | | |
| In-patient requisitions | 16,315 | 15,295 | 102,118 | 105,727 | 3.609 | |
| Out-patient requisitions | 6,250 | 6,730 | 67,967 | 63,426 | -4,541 | |
| Emergency room reguisitions | 1,375 | 698 | 11,273 | 8,349 | -2,924 | |
| Interdepartmental requisitions | 7,849 | 7,115 | 49,644 | 44,398 | -5,246 | |
| Total requisitions | 31,789 | 29,838 | 231,002 | 221,900 | -9,102 | |
| | | | | | | |
| | | | | | | |
| LABORATORY | 40,407 | 00 704 | 050 705 | 044 500 | 10.110 | |
| In-patient procedures | 42,107 | 38,721 | 253,735 | 241,589 | -12,146 | |
| Out-patient procedures | 9,286 | 11,597 | 76,062 | 80,263 | 4,201 | |
| Emergency room procedures Total patient procedures | 9,433 | <u>11,145</u> 61,463 | 60,934 390,731 | 76,430 | 15,496 | |
| Total patient procedures | 00,020 | 01,403 | 390,731 | 398,282 | 7,551 | |
| BLOOD BANK | | | | | | |
| Units processed | 318 | 297 | 1,996 | 1,965 | -31 | |
| F | | | ., | ., | | |
| | | | | | | |
| ELECTROCARDIOLOGY | | | | | | |
| In-patient procedures | 1,041 | 1,068 | 6,566 | 6,885 | 319 | |
| Out-patient procedures | 349 | 302 | 2,706 | 2,668 | -38 | |
| Emergency room procedures | 1,045 | 1,148 | 6,142 | 7,127 | 985 | |
| Total procedures | 2,435 | 2,518 | 15,414 | 16,680 | 1,266 | |
| | | | | | | |
| CATH LAB | | | | | | |
| In-patient procedures | 64 | 77 | 512 | 607 | 95 | |
| Out-patient procedures | 51 | 71 | 571 | 625 | 54 | |
| Emergency room procedures | 0 | 0 | 1 | 0 | -1 | |
| Total procedures | 115 | 148 | 1,084 | 1,232 | 148 | |
| | | | | | | |
| | | | | | | |
| ECHO-CARDIOLOGY | | | | | | |
| In-patient studies | 298 | 371 | 2,033 | 2,406 | 373 | |
| Out-patient studies | 138 | 156 | 1,262 | 1,520 | 258 | |
| Emergency room studies Total studies | 438 | <u>1</u> 528 | <u> </u> | 5 | -11 620 | |
| I UIAI SIUUIES | 430 | J20 | 3,311 | 3,931 | 020 | |
| | | | | | | |
| NEURODIAGNOSTIC | | | | | | |
| In-patient procedures | 140 | 165 | 1,109 | 1,090 | -19 | |
| Out-patient procedures | 24 | 27 | 169 | 164 | -5 | |
| Emergency room procedures | 0 | 0 | 0 | 0 | 0 | |
| Total procedures | 164 | 192 | 1,278 | 1,254 | -24 | |
| | | | | | | |
| | | | | | | |

| 2021 2022 2020-21 2021-22 Variance SLEEP CENTER In-patient procedures 0 0 1 0 -1 Out-patient procedures 183 167 1,315 1,153 -162 Emergency room procedures 183 167 1,316 1,153 -163 RADIOLOGY In-patient procedures 1,654 1,429 9,708 8,710 -998 Cut-patient procedures 1,217 1,382 7,393 8,809 877 Total patient procedures 3,287 3,167 21,970 20,434 -1,536 MAGNETIC RESONANCE IMAGING In-patient procedures 127 77 953 768 -185 Emergency room procedures 127 77 953 768 -185 Emergency room procedures 2,466 2,24 1,893 1,707 -1,66 MAMMOGRAPHY CENTER In-patient procedures 2,696 3,518 20,910 24,711 3,801 Out-patient procedures 1 0 4 4 | | Month of Sep | | Three months to date | | |
|--|----------------------------|--------------|---------|----------------------|---------|----------|
| In-patient procedures 0 0 1 0 -1 Out-patient procedures 183 167 1.315 1.153 -162 Emergency room procedures 183 167 1.316 1.153 -163 RADIOLOGY In-patient procedures 1.654 1.429 9.708 8.710 -998 Out-patient procedures 1.217 1.382 7.939 8.800 30 Total patient procedures 3.287 3.167 21.970 20.434 -1.536 MAGNETIC RESONANCE IMAGING In-patient procedures 105 141 860 890 30 Out-patient procedures 127 77 953 768 -165 Emergency room procedures 14 6 80 49 -31 Total procedures 2.46 2.24 1.893 1.707 -166 MAMMOGRAPHY CENTER In-patient procedures 2.696 3.518 20.790 24.711 3.801 Out-patient procedures 1 0 | | | | 2020-21 | 2021-22 | Variance |
| In-patient procedures 0 0 1 0 -1 Out-patient procedures 183 167 1,315 1,153 -162 Emergency room procedures 183 167 1,316 1,153 -163 RADIOLOGY In-patient procedures 1,654 1,429 9,708 8,710 -998 Out-patient procedures 1,217 1,382 7,939 8,809 870 Total patient procedures 3,287 3,167 21,970 20,434 -1,536 MAGNETIC RESONANCE IMAGING In-patient procedures 105 141 860 890 30 Out-patient procedures 127 77 953 768 -165 Emergency room procedures 14 6 80 49 -31 Total procedures 246 224 1,893 1,707 -166 MAMMOGRAPHY CENTER In-patient procedures 2,696 3,518 20,790 24,711 3,801 Out-patient procedures 12 14 86 94 8 0 -164 4 0 | | | | | | |
| In-patient procedures 0 0 1 0 -1 Out-patient procedures 183 167 1,315 1,153 -162 Emergency room procedures 183 167 1,316 1,153 -163 RADIOLOGY In-patient procedures 1,654 1,429 9,708 8,710 -998 Out-patient procedures 1,217 1,382 7,939 8,809 870 Total patient procedures 3,287 3,167 21,970 20,434 -1,536 MAGNETIC RESONANCE IMAGING In-patient procedures 105 141 860 890 30 Out-patient procedures 127 77 953 768 -165 Emergency room procedures 14 6 80 49 -31 Total procedures 246 224 1,893 1,707 -166 MAMMOGRAPHY CENTER In-patient procedures 2,696 3,518 20,790 24,711 3,801 Out-patient procedures 12 14 86 94 8 0 -164 4 0 | | | | | | |
| Out-patient procedures 133 167 1,315 1,153 -162 Emergency room procedures 0 | - | 0 | 0 | 1 | 0 | _1 |
| Emergency room procedures 0 0 0 0 0 Total procedures 183 167 1,316 1,153 -163 RADIOLOGY In-patient procedures 1,654 1,429 9,708 8,710 -998 Out-patient procedures 1,217 1,382 2,915 -1,408 Emergency room procedures 3,287 3,167 21,970 20,434 -1,536 MAGNETIC RESONANCE IMAGING In-patient procedures 105 141 860 890 30 Out-patient procedures 105 141 860 890 30 Out-patient procedures 127 77 953 768 -185 Emergency room procedures 14 6 80 49 -31 Total procedures 2,466 224 1,893 1,707 -166 MAMMOGRAPHY CENTER In-patient procedures 3,518 20,790 24,5711 3,801 Out-patient procedures 2,696 3,518 20,790 24,5246 | | | | - | | |
| Total procedures 183 167 1.316 1.153 -163 RADIOLOGY In-patient procedures 1.654 1.429 9.708 8.710 -998 Out-patient procedures 1.217 1.382 7.939 8.809 870 Total patient procedures 3.287 3.167 21.970 20.434 -1.536 MAGNETIC RESONANCE IMAGING In-patient procedures 105 141 860 890 30 Out-patient procedures 127 77 953 768 -185 Emergency room procedures 127 77 953 768 -185 Emergency room procedures 2.718 3.550 20.910 24,711 3.801 Out-patient procedures 2.696 3.518 20.790 24,527 3.737 Emergency room procedures 12 14 86 94 8 NUCLEAR MEDICINE 1 9 3 6 541 35 Emergency room procedures 1 0 4 | | | | , | , | |
| In-patient procedures 1,654 1,429 9,708 8,710 -998 Out-patient procedures 1,217 1,382 7,939 8,009 870 Total patient procedures 3,287 3,167 21,970 20,434 -1,536 MAGNETIC RESONANCE IMAGING In-patient procedures 105 141 860 890 30 Out-patient procedures 127 77 953 768 -185 Emergency room procedures 124 6 80 49 -31 Total procedures 246 224 1,893 1,707 -166 MAMMOGRAPHY CENTER In-patient procedures 2,696 3,518 20,790 24,527 3,737 Emergency room procedures 3 0 3 8 5 Total procedures 5,417 7,068 41,703 49,246 7,543 NUCLEAR MEDICINE In-patient procedures 1 0 4 4 0 Total procedures 12 14 86 94 8 0ut-patient procedures 61 78 506 | | 183 | 167 | 1,316 | 1,153 | -163 |
| In-patient procedures 1,654 1,429 9,708 8,710 -998 Out-patient procedures 1,217 1,382 7,939 8,809 870 Total patient procedures 3,287 3,167 21,970 20,434 -1,536 MAGNETIC RESONANCE IMAGING In-patient procedures 105 141 860 890 30 Out-patient procedures 127 77 953 768 -185 Emergency room procedures 124 6 80 49 -31 Total procedures 246 224 1,893 1,707 -186 MAMMOGRAPHY CENTER In-patient procedures 2,696 3,518 20,790 24,527 3,737 Emergency room procedures 3 0 3 8 5 Total procedures 5,417 7,068 41,703 49,246 7,543 NUCLEAR MEDICINE In-patient procedures 1 0 4 4 0 Total procedures 12 14 86 94 8 0ut-patient procedures 61 78 506 | | | | | | |
| In-patient procedures 1,654 1,429 9,708 8,710 -998 Out-patient procedures 1,217 1,382 7,939 8,009 870 Total patient procedures 3,287 3,167 21,970 20,434 -1,536 MAGNETIC RESONANCE IMAGING In-patient procedures 105 141 860 890 30 Out-patient procedures 127 77 953 768 -185 Emergency room procedures 124 6 80 49 -31 Total procedures 246 224 1,893 1,707 -166 MAMMOGRAPHY CENTER In-patient procedures 2,696 3,518 20,790 24,527 3,737 Emergency room procedures 3 0 3 8 5 Total procedures 5,417 7,068 41,703 49,246 7,543 NUCLEAR MEDICINE In-patient procedures 1 0 4 4 0 Total procedures 12 14 86 94 8 0ut-patient procedures 61 78 506 | | | | | | |
| Out-patient procedures 416 356 4,323 2,915 -1,408 Emergency room procedures 1,217 1,382 7,939 8,809 870 Total patient procedures 3,167 21,970 20,434 -1,536 MAGNETIC RESONANCE IMAGING In-patient procedures 105 141 860 890 30 Out-patient procedures 127 77 953 768 -185 Emergency room procedures 246 224 1,893 1,707 -186 MAMMOGRAPHY CENTER In-patient procedures 2,696 3,550 20,910 24,711 3,801 Out-patient procedures 2,696 3,551 20,790 24,527 3,737 Emergency room procedures 2,696 3,518 20,790 24,527 3,737 Emergency room procedures 5,417 7,068 41,703 49,246 7,543 NUCLEAR MEDICINE In-patient procedures 1 0 4 4 0 Total procedures 12 | | 4 05 4 | 4 400 | 0 700 | 0 740 | |
| Emergency room procedures 1,217 1,382 7,939 8,809 870 Total patient procedures 3,287 3,167 21,970 20,434 -1,536 MAGNETIC RESONANCE IMAGING In-patient procedures 105 141 860 890 30 Out-patient procedures 127 77 953 768 -185 Emergency room procedures 144 6 80 49 -31 Total procedures 246 224 1,893 1,707 -186 MAMMOGRAPHY CENTER In-patient procedures 2,718 3,550 20,910 24,711 3,801 Out-patient procedures 2,696 3,518 20,790 24,527 3,737 Emergency room procedures 3 0 3 8 5 Total procedures 12 14 86 94 8 Out-patient procedures 12 14 86 94 8 Out-patient procedures 14 92 596 639 43 </td <td></td> <td>,</td> <td>,</td> <td>,</td> <td>,</td> <td></td> | | , | , | , | , | |
| Total patient procedures 3,287 3,167 21,970 20,434 -1,536 MAGNETIC RESONANCE IMAGING In-patient procedures 105 141 860 890 30 Out-patient procedures 127 77 953 768 -185 Emergency room procedures 1246 224 1,893 1,707 -186 MAMMOGRAPHY CENTER In-patient procedures 2,696 3,518 20,910 24,711 3,801 Out-patient procedures 3 0 3 8 5 Total procedures 5,417 7,068 41,703 49,246 7,543 NUCLEAR MEDICINE In-patient procedures 12 14 86 94 8 Out-patient procedures 1 0 4 4 0 Total procedures 12 14 86 94 8 Out-patient procedures 12 14 86 94 8 Out-patient procedures 12 14 86 94 8 Out- | | | | | | |
| MAGNETIC RESONANCE IMAGING In-patient procedures 105 141 860 890 30 Out-patient procedures 127 77 953 768 -185 Emergency room procedures 146 6 80 49 -31 Total procedures 246 224 1,893 1,707 -186 MAMMOGRAPHY CENTER In-patient procedures 2,696 3,518 20,790 24,711 3,801 Out-patient procedures 2,696 3,518 20,790 24,527 3,737 Emergency room procedures 3 8 5 5 7 7,68 41,703 49,246 7,543 NUCLEAR MEDICINE In-patient procedures 1 0 4 4 0 Out-patient procedures 1 0 4 4 0 Total procedures 1 0 4 4 0 Total procedures 111,491 94,299 636,356 605,331 -31,025 Out-patient prescriptions <t< td=""><td></td><td></td><td></td><td></td><td></td><td></td></t<> | | | | | | |
| In-patient procedures 105 141 860 890 30 Out-patient procedures 127 77 953 768 -185 Emergency room procedures 124 6 80 49 -31 Total procedures 246 224 1.893 1.707 -186 MAMMOGRAPHY CENTER In-patient procedures 2.696 3.518 20.790 24,527 3.737 Emergency room procedures 2.696 3.518 20.790 24,527 3.737 Emergency room procedures 5.417 7.068 41,703 49.246 7.543 NUCLEAR MEDICINE In-patient procedures 61 78 506 5441 35 Emergency room procedures 1 0 4 4 0 Total procedures 74 92 596 639 43 PHARMACY In-patient prescriptions 10.439 11.319 99.978 104.283 4.305 Emergency room prescriptions 5.342 7.197 | | 0,201 | 0,107 | 21,070 | 20,404 | -1,000 |
| Out-patient procedures 127 77 953 768 -185 Emergency room procedures 14 6 80 49 -31 Total procedures 246 224 1,893 1,707 -186 MAMMOGRAPHY CENTER In-patient procedures 2,696 3,518 20,910 24,711 3,801 Out-patient procedures 2,696 3,518 20,790 24,527 3,737 Emergency room procedures 3 0 3 8 5 Total procedures 5,417 7,068 41,703 49,246 7,543 NUCLEAR MEDICINE In-patient procedures 1 0 4 4 0 Total procedures 1 0 4 4 0 4 0 PHARMACY In-patient prescriptions 10,439 11,319 99,978 104,283 4,305 Emergency room prescriptions 5,342 7,197 36,983 48,996 12,013 Total prescriptions 127,272 | MAGNETIC RESONANCE IMAGINO | G | | | | |
| Emergency room procedures 14 6 80 49 -31 Total procedures 246 224 1,893 1,707 -186 MAMMOGRAPHY CENTER In-patient procedures 2,718 3,550 20,910 24,711 3,801 Out-patient procedures 2,696 3,518 20,790 24,527 3,737 Emergency room procedures 3 0 3 8 5 Total procedures 5,417 7,068 41,703 49,246 7,543 NUCLEAR MEDICINE 12 14 86 94 8 Out-patient procedures 1 0 4 4 0 Total procedures 12 14 86 94 8 Out-patient procedures 1 0 4 4 0 Total procedures 74 92 596 639 43 PHARMACY 111,491 94,299 636,356 605,331 -31,025 Out-patient prescriptions 10,439 <t< td=""><td></td><td>105</td><td>141</td><td>860</td><td>890</td><td>30</td></t<> | | 105 | 141 | 860 | 890 | 30 |
| Total procedures 246 224 1,893 1,707 -186 MAMMOGRAPHY CENTER In-patient procedures 2,718 3,550 20,910 24,711 3,801 Out-patient procedures 2,696 3,518 20,790 24,527 3,737 Emergency room procedures 3 0 3 8 5 Total procedures 5,417 7,068 41,703 49,246 7,543 NUCLEAR MEDICINE In-patient procedures 61 78 506 5411 35 Emergency room procedures 1 0 4 4 0 Total procedures 74 92 596 639 43 PHARMACY In-patient prescriptions 111,491 94,299 636,356 605,331 -31,025 Out-patient prescriptions 10,439 11,319 99,978 104,283 4,305 Emergency room prescriptions 127,272 112,815 773,317 758,610 -14,707 In-patient prescriptions 127,272 112,815 773,317 758,610 -14,707 RESPIRATORY | | | | | | |
| MAMMOGRAPHY CENTER In-patient procedures 2,718 3,550 20,910 24,711 3,801 Out-patient procedures 2,696 3,518 20,790 24,527 3,737 Emergency room procedures 3 0 3 8 5 Total procedures 5,417 7,068 41,703 49,246 7,543 NUCLEAR MEDICINE In-patient procedures 61 78 506 5411 35 Emergency room procedures 1 0 4 4 0 Total procedures 11 0 4 4 0 Total procedures 1 0 4 4 0 Total procedures 111,491 94,299 636,356 605,331 -31,025 Out-patient prescriptions 10,439 11,319 99,978 104,283 4,305 Emergency room prescriptions 12,7272 112,815 773,317 758,610 -14,707 RESPIRATORY THERAPY 12,7272 112,815 773,317 758,610 -14,707 RESPIRATORY THERAPY 143 < | 0, 1 | | | | - | |
| In-patient procedures 2,718 3,550 20,910 24,711 3,801 Out-patient procedures 2,696 3,518 20,790 24,527 3,737 Emergency room procedures 3 0 3 8 5 Total procedures 5,417 7,068 41,703 49,246 7,543 NUCLEAR MEDICINE In-patient procedures 12 14 86 94 8 Out-patient procedures 12 14 86 94 8 Out-patient procedures 1 0 4 4 0 Total procedures 1 0 4 4 0 Total procedures 74 92 596 639 43 PHARMACY In-patient prescriptions 10,439 11,319 99,978 104,283 4,305 Emergency room prescriptions 5,342 7,197 36,983 48,996 12,013 Total prescriptions 127,272 112,815 773,317 758,610 -14,707 RESPIRATORY THERAPY In-patient treatments 29,606 21,738 | l otal procedures | 246 | 224 | 1,893 | 1,707 | -186 |
| In-patient procedures 2,718 3,550 20,910 24,711 3,801 Out-patient procedures 2,696 3,518 20,790 24,527 3,737 Emergency room procedures 3 0 3 8 5 Total procedures 5,417 7,068 41,703 49,246 7,543 NUCLEAR MEDICINE In-patient procedures 12 14 86 94 8 Out-patient procedures 12 14 86 94 8 Out-patient procedures 1 0 4 4 0 Total procedures 1 0 4 4 0 Total procedures 74 92 596 639 43 PHARMACY In-patient prescriptions 10,439 11,319 99,978 104,283 4,305 Emergency room prescriptions 5,342 7,197 36,983 48,996 12,013 Total prescriptions 127,272 112,815 773,317 758,610 -14,707 RESPIRATORY THERAPY In-patient treatments 29,606 21,738 | | | | | | |
| In-patient procedures 2,718 3,550 20,910 24,711 3,801 Out-patient procedures 2,696 3,518 20,790 24,527 3,737 Emergency room procedures 3 0 3 8 5 Total procedures 5,417 7,068 41,703 49,246 7,543 NUCLEAR MEDICINE In-patient procedures 12 14 86 94 8 Out-patient procedures 12 14 86 94 8 Out-patient procedures 1 0 4 4 0 Total procedures 1 0 4 4 0 Total procedures 74 92 596 639 43 PHARMACY In-patient prescriptions 10,439 11,319 99,978 104,283 4,305 Emergency room prescriptions 5,342 7,197 36,983 48,996 12,013 Total prescriptions 127,272 112,815 773,317 758,610 -14,707 RESPIRATORY THERAPY In-patient treatments 29,606 21,738 | MAMMOGRAPHY CENTER | | | | | |
| Out-patient procedures 2,696 3,518 20,790 24,527 3,737 Emergency room procedures 3 0 3 8 5 Total procedures 5,417 7,068 41,703 49,246 7,543 NUCLEAR MEDICINE In-patient procedures 12 14 86 94 8 Out-patient procedures 61 78 506 5411 35 Emergency room procedures 1 0 4 4 0 Total procedures 1 0 4 4 0 Total procedures 74 92 596 6039 43 PHARMACY In-patient prescriptions 10,439 11,319 99,978 104,283 4,305 Emergency room prescriptions 5,342 7,197 36,983 48,996 12,013 Out-patient prescriptions 127,272 112,815 773,317 758,610 -14,707 RESPIRATORY THERAPY 1-patient treatments 143 981 3,391 | | 2.718 | 3.550 | 20.910 | 24.711 | 3.801 |
| Total procedures 5,417 7,068 41,703 49,246 7,543 NUCLEAR MEDICINE In-patient procedures 12 14 86 94 8 Out-patient procedures 61 78 506 541 35 Emergency room procedures 1 0 4 4 0 Total procedures 74 92 596 639 43 PHARMACY 1 0 4 4 0 In-patient prescriptions 10,439 11,319 99,978 104,283 4,305 Emergency room prescriptions 5,342 7,197 36,983 48,996 12,013 Total prescriptions 127,272 112,815 773,317 758,610 -14,707 RESPIRATORY THERAPY 1 143 981 3,391 7,886 4,505 In-patient treatments 373 194 1,179 1,583 404 Total patient treatments 30,122 22,913 161,027 140,957 -20,070 PHYSICAL THERAPY 1 1 140,957 -20,070 140,957 <td></td> <td>,</td> <td></td> <td></td> <td></td> <td></td> | | , | | | | |
| NUCLEAR MEDICINE In-patient procedures 12 14 86 94 8 Out-patient procedures 61 78 506 541 35 Emergency room procedures 1 0 4 4 0 Total procedures 74 92 596 639 43 PHARMACY In-patient prescriptions 111,491 94,299 636,356 605,331 -31,025 Out-patient prescriptions 10,439 11,319 99,978 104,283 4,305 Emergency room prescriptions 5,342 7,197 36,983 48,996 12,013 Total prescriptions 127,272 112,815 773,317 758,610 -14,707 RESPIRATORY THERAPY In-patient treatments 143 981 3,391 7,896 4,505 Emergency room treatments 373 194 1,179 1,583 404 Total patient treatments 30,122 22,913 161,027 140,957 -20,070 PHYSICAL THERAPY 1 -22,070 140,957 -20,070 -20,070 </td <td>Emergency room procedures</td> <td>3</td> <td></td> <td>3</td> <td></td> <td></td> | Emergency room procedures | 3 | | 3 | | |
| In-patient procedures 12 14 86 94 8 Out-patient procedures 61 78 506 541 35 Emergency room procedures 1 0 4 4 0 Total procedures 74 92 596 639 43 PHARMACY In-patient prescriptions 111,491 94,299 636,356 605,331 -31,025 Out-patient prescriptions 10,439 11,319 99,978 104,283 4,305 Emergency room prescriptions 5,342 7,197 36,983 48,996 12,013 Total prescriptions 127,272 112,815 773,317 758,610 -14,707 RESPIRATORY THERAPY In-patient treatments 143 981 3,391 7,896 4,505 Impatient treatments 373 194 1,179 1,583 404 Total patient treatments 30,122 22,913 161,027 140,957 -20,070 PHYSICAL THERAPY 1 90,122 22,913 161,027 140,957 -20,070 | Total procedures | 5,417 | 7,068 | 41,703 | 49,246 | 7,543 |
| In-patient procedures 12 14 86 94 8 Out-patient procedures 61 78 506 541 35 Emergency room procedures 1 0 4 4 0 Total procedures 74 92 596 639 43 PHARMACY In-patient prescriptions 111,491 94,299 636,356 605,331 -31,025 Out-patient prescriptions 10,439 11,319 99,978 104,283 4,305 Emergency room prescriptions 5,342 7,197 36,983 48,996 12,013 Total prescriptions 127,272 112,815 773,317 758,610 -14,707 RESPIRATORY THERAPY In-patient treatments 143 981 3,391 7,896 4,505 Im-patient treatments 373 194 1,179 1,583 404 Total patient treatments 30,122 22,913 161,027 140,957 -20,070 PHYSICAL THERAPY 1 90,122 161,027 140,957 -20,070 | | | | | | |
| In-patient procedures 12 14 86 94 8 Out-patient procedures 61 78 506 541 35 Emergency room procedures 1 0 4 4 0 Total procedures 74 92 596 639 43 PHARMACY In-patient prescriptions 111,491 94,299 636,356 605,331 -31,025 Out-patient prescriptions 10,439 11,319 99,978 104,283 4,305 Emergency room prescriptions 5,342 7,197 36,983 48,996 12,013 Total prescriptions 127,272 112,815 773,317 758,610 -14,707 RESPIRATORY THERAPY In-patient treatments 143 981 3,391 7,896 4,505 Im-patient treatments 373 194 1,179 1,583 404 Total patient treatments 30,122 22,913 161,027 140,957 -20,070 PHYSICAL THERAPY 1 90,122 161,027 140,957 -20,070 | | | | | | |
| Out-patient procedures 61 78 506 541 35 Emergency room procedures 1 0 4 4 0 Total procedures 74 92 596 639 43 PHARMACY In-patient prescriptions 111,491 94,299 636,356 605,331 -31,025 Out-patient prescriptions 10,439 11,319 99,978 104,283 4,305 Emergency room prescriptions 5,342 7,197 36,983 48,996 12,013 Total prescriptions 127,272 112,815 773,317 758,610 -14,707 RESPIRATORY THERAPY In-patient treatments 29,606 21,738 156,457 131,478 -24,979 Out-patient treatments 373 194 1,179 1,583 404 Total patient treatments 30,122 22,913 161,027 140,957 -20,070 PHYSICAL THERAPY PHYSICAL THERAPY 140,957 -20,070 140,957 -20,070 | | 10 | 11 | 86 | 04 | 8 |
| Emergency room procedures 1 0 4 4 0 Total procedures 74 92 596 639 43 PHARMACY In-patient prescriptions 111,491 94,299 636,356 605,331 -31,025 Out-patient prescriptions 10,439 11,319 99,978 104,283 4,305 Emergency room prescriptions 5,342 7,197 36,983 48,996 12,013 Total prescriptions 127,272 112,815 773,317 758,610 -14,707 RESPIRATORY THERAPY In-patient treatments 29,606 21,738 156,457 131,478 -24,979 Out-patient treatments 143 981 3,391 7,896 4,505 Emergency room treatments 373 194 1,179 1,583 404 Total patient treatments 30,122 22,913 161,027 140,957 -20,070 PHYSICAL THERAPY PHYSICAL THERAPY Interational methods 10,122 140,957 -20,070 | | | | | | |
| Total procedures 74 92 596 639 43 PHARMACY In-patient prescriptions 111,491 94,299 636,356 605,331 -31,025 Out-patient prescriptions 10,439 11,319 99,978 104,283 4,305 Emergency room prescriptions 5,342 7,197 36,983 48,996 12,013 Total prescriptions 127,272 112,815 773,317 758,610 -14,707 RESPIRATORY THERAPY In-patient treatments 143 981 3,391 7,896 4,505 Out-patient treatments 373 194 1,179 1,583 404 Total patient treatments 30,122 22,913 161,027 140,957 -20,070 PHYSICAL THERAPY 1 1 1 1 1 1 -20,070 | | | | | | |
| PHARMACY In-patient prescriptions 111,491 94,299 636,356 605,331 -31,025 Out-patient prescriptions 10,439 11,319 99,978 104,283 4,305 Emergency room prescriptions 5,342 7,197 36,983 48,996 12,013 Total prescriptions 127,272 112,815 773,317 758,610 -14,707 RESPIRATORY THERAPY In-patient treatments 29,606 21,738 156,457 131,478 -24,979 Out-patient treatments 143 981 3,391 7,896 4,505 Emergency room treatments 373 194 1,179 1,583 404 Total patient treatments 30,122 22,913 161,027 140,957 -20,070 PHYSICAL THERAPY PHYSICAL THERAPY Intervention 10,027 140,957 -20,070 | | | | | | |
| In-patient prescriptions 111,491 94,299 636,356 605,331 -31,025 Out-patient prescriptions 10,439 11,319 99,978 104,283 4,305 Emergency room prescriptions 5,342 7,197 36,983 48,996 12,013 Total prescriptions 127,272 112,815 773,317 758,610 -14,707 RESPIRATORY THERAPY In-patient treatments 29,606 21,738 156,457 131,478 -24,979 Out-patient treatments 143 981 3,391 7,896 4,505 Emergency room treatments 373 194 1,179 1,583 404 Total patient treatments 30,122 22,913 161,027 140,957 -20,070 | | | | | | |
| In-patient prescriptions 111,491 94,299 636,356 605,331 -31,025 Out-patient prescriptions 10,439 11,319 99,978 104,283 4,305 Emergency room prescriptions 5,342 7,197 36,983 48,996 12,013 Total prescriptions 127,272 112,815 773,317 758,610 -14,707 RESPIRATORY THERAPY In-patient treatments 29,606 21,738 156,457 131,478 -24,979 Out-patient treatments 143 981 3,391 7,896 4,505 Emergency room treatments 373 194 1,179 1,583 404 Total patient treatments 30,122 22,913 161,027 140,957 -20,070 | | | | | | |
| Out-patient prescriptions 10,439 11,319 99,978 104,283 4,305 Emergency room prescriptions 5,342 7,197 36,983 48,996 12,013 Total prescriptions 127,272 112,815 773,317 758,610 -14,707 RESPIRATORY THERAPY In-patient treatments 29,606 21,738 156,457 131,478 -24,979 Out-patient treatments 143 981 3,391 7,896 4,505 Emergency room treatments 373 194 1,179 1,583 404 Total patient treatments 30,122 22,913 161,027 140,957 -20,070 | | | | | | |
| Emergency room prescriptions 5,342 7,197 36,983 48,996 12,013 Total prescriptions 127,272 112,815 773,317 758,610 -14,707 RESPIRATORY THERAPY In-patient treatments 29,606 21,738 156,457 131,478 -24,979 Out-patient treatments 143 981 3,391 7,896 4,505 Emergency room treatments 373 194 1,179 1,583 404 Total patient treatments 30,122 22,913 161,027 140,957 -20,070 | | | | | | |
| Total prescriptions 127,272 112,815 773,317 758,610 -14,707 RESPIRATORY THERAPY In-patient treatments 29,606 21,738 156,457 131,478 -24,979 Out-patient treatments 143 981 3,391 7,896 4,505 Emergency room treatments 373 194 1,179 1,583 404 Total patient treatments 30,122 22,913 161,027 140,957 -20,070 PHYSICAL THERAPY 20,000 20,000 20,000 20,000 20,000 20,000 | | | | | | |
| RESPIRATORY THERAPY In-patient treatments 29,606 21,738 156,457 131,478 -24,979 Out-patient treatments 143 981 3,391 7,896 4,505 Emergency room treatments 373 194 1,179 1,583 404 Total patient treatments 30,122 22,913 161,027 140,957 -20,070 PHYSICAL THERAPY PHYSICAL THERAPY PHYSICAL THERAPY PHYSICAL THERAPY PHYSICAL THERAPY | | | | | | |
| In-patient treatments 29,606 21,738 156,457 131,478 -24,979 Out-patient treatments 143 981 3,391 7,896 4,505 Emergency room treatments 373 194 1,179 1,583 404 Total patient treatments 30,122 22,913 161,027 140,957 -20,070 PHYSICAL THERAPY Figure 4 1 </td <td></td> <td>121,212</td> <td>112,015</td> <td>113,317</td> <td>730,010</td> <td>-14,707</td> | | 121,212 | 112,015 | 113,317 | 730,010 | -14,707 |
| In-patient treatments 29,606 21,738 156,457 131,478 -24,979 Out-patient treatments 143 981 3,391 7,896 4,505 Emergency room treatments 373 194 1,179 1,583 404 Total patient treatments 30,122 22,913 161,027 140,957 -20,070 PHYSICAL THERAPY Figure 4 1 </td <td></td> <td></td> <td></td> <td></td> <td></td> <td></td> | | | | | | |
| Out-patient treatments 143 981 3,391 7,896 4,505 Emergency room treatments 373 194 1,179 1,583 404 Total patient treatments 30,122 22,913 161,027 140,957 -20,070 PHYSICAL THERAPY PH | RESPIRATORY THERAPY | | | | | |
| Emergency room treatments 373 194 1,179 1,583 404 Total patient treatments 30,122 22,913 161,027 140,957 -20,070 PHYSICAL THERAPY PHYSICAL THERAPY 100,000 | | | | 156,457 | 131,478 | |
| Total patient treatments 30,122 22,913 161,027 140,957 -20,070 PHYSICAL THERAPY | | | | | | |
| PHYSICAL THERAPY | | | | | | |
| | I otal patient treatments | 30,122 | 22,913 | 161,027 | 140,957 | -20,070 |
| | | | | | | |
| | PHYSICAL THERAPY | | | | | |
| | In-patient treatments | 2,256 | 2,396 | 16,109 | 16,284 | 175 |
| Out-patient treatments 99 170 1,751 2,108 357 | | | | | | |
| Emergency room treatments 0 0 0 | | | | | | |
| Total treatments 2,355 2,566 17,860 18,392 532 | Total treatments | 2,355 | 2,566 | 17,860 | 18,392 | 532 |

| | Month of Sep | | Three months to date | | |
|---|--------------|----------|----------------------|------------|----------|
| | 2021 | 2022 | 2020-21 | 2021-22 | Variance |
| | | | | | |
| OCCUPATIONAL THERAPY | | | | | |
| In-patient procedures | 1,445 | 1,660 | 9,403 | 10,682 | 1,279 |
| Out-patient procedures Emergency room procedures | 74 0 | 99 0 | 797 0 | 1,086 0 | 289 0 |
| Total procedures | 1,519 | 1,759 | 10,200 | 11,768 | 1,568 |
| | | | | | |
| SPEECH THERAPY | | | | | |
| In-patient treatments | 348 | 525 | 2,682 | 3,077 | 395 |
| Out-patient treatments | 23 | 28 | 171 | 200 | 29 |
| Emergency room treatments Total treatments | <u> </u> | <u> </u> | 2,853 | 0 3,277 | 0 424 |
| | | 555 | 2,000 | 3,211 | 424 |
| CARDIAC REHABILITATION | | | | | |
| In-patient treatments | 0 | 0 | 0 | 0 | 0 |
| Out-patient treatments | 498 | 401 | 2,637 | 4,268 | 1,631 |
| Emergency room treatments | 0 | 0 | 1 | 0 | -1 |
| Total treatments | 498 | 401 | 2,638 | 4,268 | 1,630 |
| CRITICAL DECISION UNIT | | | | | |
| Observation hours | 378 | 344 | 1,866 | 2,252 | 386 |
| | | | ., | _, | |
| ENDOSCOPY | | | | | |
| In-patient procedures | 85 | 78 | 626 | 636 | 10 |
| Out-patient procedures | 12 | 29 | 159 | 223 | 64 |
| Emergency room procedures | <u> </u> | 0 107 | 0 | 0 | 0 |
| Total procedures | 97 | 107 | 785 | 859 | 74 |
| C.T. SCAN | | | | | |
| In-patient procedures | 537 | 596 | 3,803 | 4,027 | 224 |
| Out-patient procedures | 445 | 281 | 3,598 | 2,517 | -1,081 |
| Emergency room procedures | 433 | 552 | 3,208 | 4,164 | 956 |
| Total procedures | 1,415 | 1,429 | 10,609 | 10,708 | 99 |
| DIETARY | | | | | |
| Routine patient diets | 17,554 | 21,351 | 113,154 | 130,102 | 16,948 |
| Meals to personnel | 19,345 | 21,421 | 144,216 | 152,161 | 7,945 |
| Total diets and meals | 36,899 | 42,772 | 257,370 | 282,263 | 24,893 |
| | | | | | |
| LAUNDRY AND LINEN | 00 573 | 100 521 | 710 099 | 600 004 | 20 467 |
| Total pounds laundered | 99,573 | 100,531 | 710,088 | 689,921 | -20,167 |
| | | | | | |
| | | | | | |
| | | | | | |



ADJOURNMENT

THE TRANSFORMATION, STRATEGIC PLANNING AND GOVERNANCE COMMITTEE MEETS QUARTERLY. THE NEXT MEETING IS SCHEDULED FOR WEDNESDAY, JANUARY 25, 2023, AT 12:00 P.M.